New Response Services Service Terms

Author: Markets

National Grid Electricity System Operator Limited

Faraday House

Warwick Technology Park

Gallows Hill Warwick CV34 6DA

Version: 2.0

Effective From []

Date Published: []

Website: https://www.nationalgrideso.com

Contents

1.	Introduction	4
2.	Changes to these Response Service Terms	4
3.	Defined Terms	4
4.	Interpretation	5
5.	Service Availability	5
6.	Service Delivery	6
7.	Availability Payments	9
8.	Payment Procedure	9
9.	Grid Code and Distribution Code	10
10.	Maintenance of Eligible Assets	10
11.	Third Party Claims	10
12.	Provision of Other Services	10
13.	Communications	12
14.	Termination of Response Contracts	12
15.	Monitoring and Metering Data	12
16.	ABSVD	14
17.	Force Majeure	14
18.	Liability, Indemnity and Insurance	14
19.	Records and Audits	14
20.	Assignment	14
21.	Transfer of Response Contracts	14
22.	Confidentiality	16
23.	Intellectual Property Rights	16
24.	Data Protection	16
25.	Modern Slavery, Anti-bribery and Living Wage	16
26.	Notices	16
27.	Dispute Resolution	16
28.	Governing Law and Jurisdiction	17
29.	Severance	17
30.	Third Party Rights	17
31.	No Agency or Partnership	17
32.	Waiver	17
33.	Entire Agreement	17
34.	EMR	17
SCHEDULE	E 1 – DEFINED TERMS	19

SCHEDULE 2 - CAPABILITY DATA TABLES	20
SCHEDULE 3 - AVAILABILITY PAYMENTS	37
SCHEDULE 4 - PAYMENT PROVISIONS	46
SCHEDULE 5 – TESTING	48
SCHEDULE 6 – INDEPENDENT TECHNICAL EXPERT: DEFINITIONS	106

1. Introduction

- 1.1 These Response Service Terms describe the requirements for provision of Response Services procured by NGESO under Auctions and the basis upon which NGESO shall make payments in respect thereof, and shall apply to each Service Provider and Response Unit the subject of a Response Contract where, in accordance with the Procurement Rules, and for any Service Period and Auction Product, the Service Provider's Sell Order for that Response Unit is accepted by NGESO.
- 1.2 Each Response Contract so formed shall create a legally binding obligation on the Service Provider to provide from the relevant Response Unit, and for NGESO to pay for, the relevant Auction Product, to be delivered during the relevant Contracted Service Period upon the terms of these Response Service Terms. For the avoidance of doubt, neither a Service Provider nor NGESO shall be under any obligation or commitment to provide or pay for an Auction Product except pursuant to Response Contracts.
- 1.3 A Response Contract shall relate to a single Response Unit and shall apply only to a single Service Period and Auction Product.
- 1.4 Neither Party may terminate a Response Contract once formed except as provided or referred to in paragraph 14 or by agreement in writing between the Parties.
- 1.5 These Response Service Terms should be read alongside the Response Procurement Documentation of which they form a part.

2. Changes to these Response Service Terms

- 2.1 Subject always to paragraph 2.2, **NGESO** may update these **Response Service Terms** from time to time by publication of an updated version on its website, and each such updated version shall be effective from the date shown on its front cover provided always that any updated version shall not apply to any **Response Contract** extant at the date of publication except with the consent in writing of the relevant **Service Provider**.
- 2.2 To the extent required by the Electricity Balancing Regulation (and by reference to those provisions of the Response Procurement Documentation constituting terms and conditions approved by the Authority as the terms and conditions related to balancing pursuant to Article 18 of the Electricity Balancing Regulation), any variation to these Response Service Terms will be proposed and implemented in accordance with the applicable requirements in the Electricity Balancing Regulation.

3. Defined Terms

- 3.1 Unless the context otherwise requires, terms used in these **Response Service Terms** shall have the meanings given to each (if any) in:-
 - 3.1.1 Part 1 of Schedule 1;
 - 3.1.2 the prevailing **Procurement Rules**;
 - 3.1.3 from commencement of (and subject to) the **EAC Go-Live Date**, Part 2 of Schedule 1; and
 - 3.1.4 the prevailing **Balancing Services Glossary of General Terms and Rules of Interpretation**.
- 3.2 Where a term is defined in Schedule 1 (Part 1 or Part 2) and also in either or both of the documents referred to at paragraphs 3.1.2 and 3.1.4, the meaning given in Schedule 1 shall prevail unless the context otherwise requires.

3.3 For the purposes of paragraph 3.1, with respect to any **Response Contract**, "prevailing" shall mean the latest version of the applicable document which is in effect at the time of formation of that **Response Contract**.

4. Interpretation

4.1 The rules of interpretation set out in the Balancing Services Glossary of General Terms and Rules of Interpretation shall apply to these Response Service Terms.

5. Service Availability

- The Service Provider (or, where applicable, the Secondary Service Provider, and references in this paragraph 5 to "Service Provider" shall be construed accordingly) will procure that, with respect to each Response Contract, the applicable Auction Product is made available from the Response Unit for delivery throughout each Contracted Service Period in the manner provided in paragraph 6. It is a requirement of each Response Contract that, unless prevented by an unplanned outage or other unforeseen technical circumstances, a Response Unit will be available to provide that Auction Product in accordance with these Response Service Terms continuously throughout the Contracted Service Period, regardless of its State of Energy where applicable.
- The Service Provider shall notify NGESO (by way of submission pursuant to paragraph 15 of Operational Data or (only if directed by NGESO) of Performance Data) promptly upon becoming aware that any Response Unit (including any component Eligible Asset) has become unable (including, where it is Energy Limited, because of its State of Energy) to provide (in whole or part), and at any time during the relevant Contracted Service Period, any Contracted Quantity or Contracted Response Energy Volume or comply with a Disarming Instruction or Re-Arming Instruction or with any other requirement of the applicable Auction Product in accordance with these Response Service Terms.
- The submission of **Operational Data** (or, where applicable, **Performance Data**) pursuant to paragraph 15.1 shall also be used by the **Service Provider** to notify **NGESO** promptly when it becomes aware that, following notification pursuant to paragraph 5.2, the ability of a **Response Unit** to meet the requirements of the applicable **Auction Product** in accordance with these **Response Service Terms** has been restored.
- 5.4 Upon request by **NGESO**, any notification pursuant to paragraph 5.2 or 5.3 shall be followed promptly by an explanation in sufficient (but not excessive) detail to enable **NGESO** to verify that the **Service Provider**'s notification related to unplanned outage or other unforeseen technical circumstances.
- Except as provided in paragraphs 5.6 and 5.8, with effect from the start of the **Settlement Period** in which the **Response Unit** becomes unable to meet the requirements of the relevant **Auction Product** (in whole or part, and whether or not notified by the **Service Provider** pursuant to paragraph 5.2) and until expiry of the **Settlement Period** in which the ability of a **Response Unit** to meet the requirements of such **Auction Product** is restored (or, if later, the time when the **Service Provider** notifies **NGESO** that it has been restored), the **Response Unit** shall, for the purposes of paragraph 7, be deemed to be unavailable to deliver the **Auction Product**.
- Where a Response Unit which is Energy Limited becomes unable to provide (in whole or part) at any time during a Contracted Service Period any Contracted Quantity or Contracted Response Energy Volume solely because of its State of Energy, then provided always that the Service Provider has:
 - i. notified NGESO of such inability in accordance with paragraph 5.2;
 - ii. complied with the state of energy management rules in accordance with paragraph 6.11 and no further such management is possible such that the capability to provide **Response Energy Volume** is fully depleted; and
 - iii. used all reasonable endeavours to comply with all and any **Disarming** and **Re-Arming Instructions** in accordance with paragraphs 6.16 and/or 6.17 (as the case may be).

then for the purpose of payment of the **Availability Payment** pursuant to paragraph 7 (but without prejudice to paragraph 7.3), and for the duration of such inability, that **Response Unit** shall be deemed to be available.

5.7 Where either:-

- in the absence of notification from the Service Provider pursuant to paragraph 5.2, NGESO nonetheless has reasonable grounds for believing that a Response Unit is unable to meet the requirements of the Response Contract in all or any part of a Contracted Service Period; or
- ii. NGESO has reasonable grounds for believing that any notification from the Service Provider pursuant to paragraph 5.2 is for reasons other than related to an unplanned outage or other unforeseen technical circumstances and/or that the Service Provider has deliberately or recklessly failed to comply with the State of Energy management rules in accordance with paragraph 6.11,

then, notwithstanding paragraph 5.4 and for the purposes of paragraph 7, **NGESO** reserves the right to treat that **Response Unit** as deemed unavailable to deliver the applicable **Auction Product** for the entirety of the **Contracted Service Period** in question (including any part thereof prior to the commencement of unavailability).

- A Response Unit shall not be considered unavailable by reason solely of its inability to comply with a Disarming Instruction and/or a Re-Arming Instruction (as the case may be) provided always that the Service Provider has:
 - i. notified NGESO of such inability in accordance with paragraph 5.2;
 - ii. used all reasonable endeavours to comply with such instruction in accordance with paragraphs 6.16 and/or 6.17 (as the case may be).
- 5.9 For the avoidance of doubt, with respect to any **Transfer Period** and for the purposes of this paragraph 5 and paragraph 7, all and any periods of unavailability of the applicable **Response Unit**(s) **Registered** to the **Secondary Service Provider** shall be treated as deemed unavailability of the **Response Unit**.
- 5.10 Further for the avoidance of doubt, the registration of **Eligible Assets** to a **Response Unit** may not be changed so as to be effective during the subsistence of a **Response Contract**.

6. Service Delivery

Throughout each Contracted Service Period, and except to the extent the Response Unit is deemed to be unavailable to deliver the relevant Auction Product(s) pursuant to paragraph 5 or is required to comply with a Disarming Instruction, the Service Provider (or, where applicable, the Secondary Service Provider, and references in this paragraph 6 to "Service Provider" shall be construed accordingly) shall procure the delivery of Response in accordance with this paragraph 6.

Operational Baselines

- In relation to each **Settlement Period** falling in each **Contracted Service Period**, the **Service Provider** shall notify **NGESO** of an intended operating profile (being a level (which may be zero) of **Output** or **Demand**) for the **Response Unit** (which, where applicable, shall be an aggregate operating profile across all **Eligible Assets**) (the "**Operational Baseline**"), together with confirmation of the associated technical and commercial parameters, in accordance with either paragraph 6.3 or 6.4 (as applicable), and in relation thereto:
 - i. each Operational Baseline shall be prepared by the Service Provider in accordance with Good Industry Practice so as to reflect for the relevant Response Unit the Service Provider's best estimate of the operating profile of the Response Unit in the relevant Settlement Period;
 - ii. each **Operational Baseline** may be either an integer or a value with up to four (4) decimal places; and
 - iii. where the **Response Unit** is **Energy Limited** the **Service Provider** shall comply with the **State of Energy** management rules in paragraph 6.11.
- Where the Response Unit is BM Participating, the Service Provider shall confirm its Operational Baseline to NGESO by submission of a Physical Notification in accordance with the Grid Code

(where applicable, rounding up or down to the nearest integer), and shall maintain that **Physical Notification** as at **Gate Closure** (with any subsequent **Bid-Offer Acceptance** adjusting the **Operational Baseline** accordingly), and the **Service Provider** shall further maintain appropriate **Dynamic Parameters** throughout each relevant **Contracted Service Period** to create sufficient headroom and/or footroom for delivery of each **Contracted Quantity(ies)**.

- In relation to each **Response Unit** which is not **BM Participating**, the **Service Provider** shall confirm its **Operational Baseline** to **NGESO** by submission, no later than sixty (60) minutes prior to the start of each relevant **Settlement Period**, of a **Non-BM Data Submission** meeting the requirements of the **ASDP Documentation**, which shall be submitted by the **Service Provider** by way of **Operational Data** or (only if directed by **NGESO**) by way of **Performance Data**, pursuant to paragraph 15.1.
- Where, in respect of any **Settlement Period** in a **Contracted Service Period**, the **Service Provider** has failed to prepare and submit an **Operational Baseline** for the relevant **Response Unit** in accordance with paragraph 6.2 and (as applicable) paragraphs 6.3 or 6.4, then for the purposes of paragraphs 5 and 7 that **Response Unit** shall be deemed to be unavailable to deliver the applicable **Auction Product(s)** for the entirety of that **Settlement Period**.
- Unless otherwise instructed by NGESO, for the duration of each Contracted Service Period, the Service Provider shall operate the Response Unit (where applicable at the Operational Baseline and with a State of Energy) so as to provide, for any Frequency deviation, at least the amount of Response shown in the relevant table in Schedule 2.
- **6.7** For the purposes of paragraph 6.6:-
 - Response shall be delivered for a continuous period not less than the Delivery Duration;
 - ii. for a **Frequency** deviation at a given time differing from the figures shown in Table 3 of Schedule 2, the required levels of **Response** shall be calculated by linear interpolation from the values derived from that Table:
 - iii. for any **Frequency** deviation greater than the greatest **Frequency** deviation given in Table 3 of Schedule 2 (whether positive or negative), the required levels of **Response** shall be calculated by reference to the greatest **frequency** deviation shown (whether positive or negative); and
 - iv. Response must not be delivered within the Deadband except to the extent that a Response Unit which is not Energy Limited and which is contracted for Dynamic Regulation only is providing equivalent Mode A Frequency Response up to the Contracted Quantity.

Response Units which are Energy Limited

- Throughout each Contracted Service Period and additionally during each Settlement Period falling immediately prior to and after that Contracted Service Period, for any Response Unit which is Energy Limited the Service Provider shall procure that its Performance Data complies with the Maximum Ramp Rate. Any failure to do so in relation to any Settlement Period will deem the Response Unit to be unavailable to deliver the applicable Auction Product for the entirety of that Settlement Period for the purposes of paragraphs 5 and 7.
- **6.9** For the purposes of paragraph 6.8:
 - i. the Maximum Ramp Rate shall be calculated by reference to whether the Response Unit is providing either or both of the LF or HF Auction Products, and whether its Operational Baseline is showing either an increase or reduction in level of Active Power Output or an increase or reduction in level of Demand:
 - ii. where there are two adjacent Contracted Service Periods with different total Contracted Quantities, for two (2) adjacent Settlement Periods on the boundary of a change in Contracted Quantity, the relevant Maximum Ramp Rate will be that which incorporates the lowest maximum rate; and
 - iii. for the avoidance of doubt, where a Response Unit is BM Participating its Operational Baseline shall be adjusted by a Bid-Offer Acceptance, and accordingly to the extent complying with any such Bid-Offer Acceptance the Response Unit shall be deemed to be observing the Maximum Ramp Rate.

Energy Limited - State of Energy management rules

- It shall be the responsibility of each **Service Provider** to manage the **State of Energy** of any **Response Unit** which is **Energy Limited** (and constituent **Eligible Assets** if any) in order to ensure it can meet the requirements of the applicable **Auction Product(s)** and its obligations hereunder.
- 6.11 Without limiting paragraph 6.10, the Service Provider shall manage State of Energy so as to deliver from the Response Unit the Contracted Response Energy Volume(s) following any activation at any point during the Contracted Service Period, and with respect thereto:
 - i. at the start of each Settlement Period within a Contracted Service Period, the Service Provider must assess (in accordance with Good Industry Practice) if the State of Energy is sufficient to deliver the Contracted Response Energy Volume as described above, and where State of Energy is assessed to be insufficient the Service Provider shall, before the end of that Settlement Period, calculate and submit a new Operational Baseline for either charging or discharging such that the State of Energy will become sufficient;
 - ii. the **Response Unit** should always be capable of recovering at least the volume of **Energy Recovery** in any single **Settlement Period**, through the recalculation and resubmission (where possible) of **Operational Baselines**:
 - iii. by way of explanation, in the case where, with respect to a Response Unit, the Total LF Contracted Quantity is not equal to the Total HF Contracted Quantity, then the State of Energy requirement will also be asymmetrical;
 - iv. if stored energy moves outside of this range (for example in response to a **Frequency** event), the **Service Provider** must submit at the first opportunity a revised **Operational Baseline** that will recover the stored energy back to the acceptable range:
 - v. at its discretion (acting reasonably), **NGESO** may determine that the **Service Provider** should not be treated as having failed to manage **State of Energy** where **System Frequency** is affected by:-
 - 1. extended periods of high or low **System Frequency** deviation beyond 0.1 Hz above or below 50Hz; or
 - 2. multiple concurrent frequency events; and
 - vi. a Response Unit shall not deviate from its Operational Baseline (whether in order to manage State of Energy or otherwise) whilst System Frequency is within the Deadband except as provided in paragraph 6.7iv (but for the avoidance of doubt a Response Unit providing Dynamic Regulation which is not Energy Limited may deviate from its Operational Baseline whilst System Frequency is within the Deadband to the extent it is providing equivalent Mode A Frequency Response up to the Contracted Quantity).
- If in the reasonable opinion of NGESO a Response Unit is operating during a Contracted Service Period with a State of Energy which indicates that the Service Provider is not complying with the State of Energy management rules in paragraph 6.11, then NGESO reserves the right to treat that Response Unit as deemed unavailable to deliver the applicable Auction Product for the purposes of paragraphs 5 and 7 until such time as NGESO is satisfied (acting reasonably) that the Service Provider is in compliance once more.
- **State of Energy** may only be managed by way of the submission of, and adherence to, **Operational Baselines** in accordance with this paragraph 6 (and not, for example, through deliberate imbalance, "spilling" and over/under delivery).

Disarming (and Re-Arming) Instructions

- At any time during a Contracted Service Period, NGESO may issue an instruction to the Service Provider to cease provision of [any one or more of the applicable Auction Product ("Disarming Instruction"), and such Disarming Instruction shall remain in place for the remainder of that Contracted Service Period and all and any subsequent Contracted Service Periods until NGESO instructs the Service Provider that provision of that Auction Product(s) can resume from that Response Unit ("Re-Arming Instruction").
- 6.15 All **Disarming Instructions** and **Re-Arming Instructions** shall be given by **NGESO** by electronic means, which shall be acknowledged by the **Service Provider** also by electronic means within two

- (2) minutes of receipt, and for such purpose 'disarming codes' and 're-arming codes' shall be published by **NGESO** from time to time.
- No later than two (2) minutes following receipt of a **Disarming Instruction**, the **Service Provider** shall use all reasonable endeavours to disarm the relevant **Response Unit** (and its constituent **Eligible Asset**(s)) such that no **Response** is provided and the **Response Unit** resumes operation in accordance with its then prevailing **Operational Baseline**.
- No later than two (2) minutes following receipt of a **Re-Arming Instruction** (if given during a **Contracted Service Period**), the **Service Provider** shall use all reasonable endeavours to re-arm the relevant **Response Unit** (and its constituent **Eligible Asset**(s)) such that provision of the applicable **Auction Product** is resumed in accordance with this paragraph 6.
- 6.18 For the purposes of paragraphs 6.16 and 6.17, the **Service Provider** shall be deemed to have used all reasonable endeavours if it is prevented from complying with the **Disarming Instruction** or **Re-Arming Instruction** (as the case may be) due solely to a technical fault of **Plant** or **Apparatus** which could not have been avoided by the exercise of **Good Industry Practice**.
- 6.19 For the purpose of paragraphs 5 and 7 the issue of a **Disarming Instruction** shall not affect payment of the **Availability Payment** during the relevant **Contracted Service Period(s)**.

7. Availability Payments

- 7.1 In respect of each Response Contract, and in accordance with paragraph 8, NGESO shall pay to the Service Provider or, (as the case may be), the Service Provider shall pay to NGESO, an Availability Payment calculated in accordance with the formulae in Schedule 3.
- 7.2 No Availability Payment shall be made by NGESO to the Service Provider pursuant to this paragraph 7 in respect of any period or periods of deemed unavailability pursuant to paragraphs 5 or 6.
- 7.3 Without prejudice to its other rights and remedies, NGESO reserves the right to withhold payment of any Availability Payment where the Service Provider has failed to provide relevant Operational Data and/or Performance Data and/or Heartbeat Signals pursuant to paragraph 15.
- 7.4 With respect to any Transfer Period, and for the avoidance of doubt:-
 - for the purposes of this paragraph 7, the availability and provision of Response pursuant to the relevant Response Contract shall be assessed by reference to the Response Units(s) Registered to the Secondary Service Provider and not to the Primary Service Provider's Response Unit; and
 - ii. all and any **Availability Payments** accruing due pursuant to this paragraph 7 shall be payable to the **Primary Service Provider** and nothing in these **Response Service Terms** shall create any liability or obligation on the part of **NGESO** to make any such payments to the **Secondary Service Provider**.

8. Payment Procedure

- 8.1 In respect of each calendar month during which the Service Provider has been party to one ormore Response Contracts, NGESO shall send to the Service Provider a Monthly Statement setting out, in respect of each such Response Contract, its calculation of:
 - i. the Availability Payments payable to or from the Service Provider pursuant to paragraph 7;
 - ii. any adjustments made to previous Monthly Statements; and
 - iii. the resulting net amount due to (or from, as the case may be) the Service Provider,

and in respect thereof the provisions of Schedule 4 shall apply.

8.2 The **Monthly Statement** may include in addition to the calculation referred to in paragraph 8.1 details with respect to the settlement of other **Balancing Services** provided by the **Service Provider** during the relevant calendar month.

Grid Code and Distribution Code

- 9.1 The provision by the Service Provider of an Auction Product shall not relieve it of any of its obligations or affect such obligations (where applicable) set out in the Grid Code (including its obligations (if any) to provide Mode A Frequency Response when instructed by NGESO pursuant to the CUSC and/or the Grid Code) or to provide Demand control when instructed by NGESO pursuant to Grid Code OC6) or in the Distribution Code of its host Public Distribution System Operator.
- 9.2 Without limiting paragraph 9.1, each Service Provider that is or becomes a DRSC Liable User shall, for the duration of each Contracted Service Period, comply in all respects with the Demand Response Services Code as it refers to Demand Response Active Power Control.

10. Maintenance of Eligible Assets

The Service Provider shall maintain each Eligible Asset to such a standard that the Service Provider can meet its obligations to provide the applicable Auction Product in accordance with each Response Contract and these Response Service Terms.

11. Third Party Claims

- The Service Provider undertakes to NGESO that the availability and delivery of the applicable Auction Product from any Response Unit pursuant to and in accordance with each Response Contract and these Response Service Terms (including during any Transfer Period) will not at any time during any Contracted Service Period cause the Service Provider to be in breach of or to otherwise be non-compliant with any Connection Agreement and/or any agreement for the supply of electricity or related services to or from any constituent Eligible Asset or any Plant and Apparatus associated with it.
- Notwithstanding paragraph 11.1, in the event that the Service Provider (or, during any Transfer Period. any Secondary Service Provider) delivers the applicable Auction Product in accordance with these Response Service Terms in consequence of which NGESO suffers or incurs any loss in respect of a claim brought by any third party related to any actual or alleged breach or non-compliance by the Service Provider as described in paragraph 11.1, then the Service Provider shall indemnify NGESO against all and any losses, liabilities, claims, expenses and demands suffered or incurred by NGESO in connection therewith. Such indemnity shall include any legal costs and expenses reasonably incurred in the contesting of such claims including the court costs and reasonable attorney's fees and other professional advisors' fees. The Parties agree and accept that, for the purposes of paragraph 18 all such legal costs and expenses expressed to be the subject of such indemnity shall be treated as direct losses.
- In the event of any such claim referred to in paragraph 11.2 being made against NGESO, NGESO shall as soon as reasonably practicable give notice of the claim together with all relevant supporting documentation to the Service Provider. The Service Provider shall be entitled, upon written notice to NGESO and subject to NGESO receiving from the Service Provider such reasonable undertakings as NGESO shall reasonably require to protect NGESO against damage to its name and reputation, to assume at its own expense the sole conduct of all proceedings relating to such claim including the right to contest such claim in the name of NGESO. NGESO shall supply the Service Provider with all information, assistance and particulars reasonably required by the Service Provider in connection therewith. NGESO shall not accept, settle, pay or compromise any such claim without the prior written approval of the Service Provider (not to be unreasonably withheld or delayed). The Service Provider shall reimburse to NGESO all of its reasonable expenses incurred in connection with the provision of any such information, assistance or particulars in the contesting of any such claim.

Provision of Other Services

The Service Provider undertakes to NGESO that the availability and delivery of the applicable Auction Product from any Response Unit pursuant to and in accordance with a Response Contract and these Response Service Terms will not at any time during any Contracted Service Period (including during any Transfer Period) be impaired or otherwise prejudiced by the Service Provider's (or, during any Transfer Period, any Secondary Service Provider's) performance of

any agreement with a third party (including another **Service Provider**) relating to any **Eligible Asset** or any associated **Plant** and **Apparatus**, including the making available and/or delivery of services to that third party by the **Service Provider** (whether by way of increases or reductions in **Generation** or **Demand** or stipulated running profiles, participation in any other services (including where part of a trial service) or otherwise, and whether to assist in the management, operation or protection of a **User System** or pursuant to the **Capacity Market Rules** or otherwise).

- Notwithstanding paragraph 12.1, and without prejudice to paragraph 12.6, in the event that the Service Provider (or, during any Transfer Period, any Secondary Service Provider) is unable to provide the applicable Auction Product (to any extent) in all or any part of any Contracted Service Period for any reason described in paragraph 12.1, then the Service Provider shall (or shall procure that the Secondary Service Provider shall) give a full explanation to NGESO in its notification of unavailability pursuant to paragraph 5.2, and NGESO may in its absolute discretion (except where paragraph 12.5 applies) terminate the Response Contract in question pursuant to paragraph 14).
- Subject always to paragraph 12.4, and irrespective of whether or not NGESO elects to terminate the Response Contract, the Service Provider hereby agrees to reimburse to NGESO all and any additional costs and expenses incurred by it as a result of such inability including NGESO's additional costs of alternative or replacement service provision.
- The amount or amounts for which the **Service Provider** may be liable to reimburse **NGESO** pursuant to paragraph 12.3 in respect of any single **Response Contract** shall not exceed in aggregate the greater of (1) two hundred and fifty thousand pounds sterling (£250,000), and (2) an amount equal to the aggregate **Availability Payments** in respect of that **Response Contract** calculated by reference to all **Settlement Periods** in the relevant **Contracted Service Period** (ignoring any periods of unavailability and whether or not declared by the **Service Provider**).
- Where, during any one or more Settlement Periods in a Contracted Service Period, a Service Provider is required under the terms of any agreement with NGESO to provide from any Eligible Asset any other Balancing Service (except with respect to Reactive Power), the Parties agree and acknowledge that to the extent that such service provision is inconsistent or in conflict with the delivery of the applicable Auction Product (as determined by NGESO acting reasonably) then the applicable Auction Product cannot be provided simultaneously with such other Balancing Service. Accordingly, unless pursuant to the terms for provision of and payment for such other Balancing Services the relevant Response Unit is deemed unavailable to provide the applicable Auction Product or except as may otherwise be specified by NGESO, the relevant Response Unit shall be deemed unavailable to provide such other Balancing Service, and availability of the Response Unit to provide the applicable Auction Product pursuant to these Response Service Terms shall prevail.
- 12.6 For the avoidance of doubt, paragraph 12.5 shall not affect:
 - i. the submission by a **Service Provider** of bids and offers (and the issue of **Bid-Offer Acceptances**) under the **Balancing Mechanism** where not made pursuant to terms agreed with **NGESO** for provision of any other **Balancing Service**; and
 - ii. the simultaneous performance from a single **Response Unit** of multiple **Contracts** (including where formed from the same **Sell Order**) insofar as permitted by the **Procurement Rules**.

Further information regarding paragraph 12.6i is contained in the Stacking Guidance.

- Where, during any one or more **Settlement Periods** in a **Contracted Service Period**, a **Service Provider** (or, during any **Transfer Period**, any **Secondary Service Provider**) is making available and/or delivering services to a third party in breach of paragraph 12.1, then the relevant **Response Unit** shall be deemed unavailable for the purposes of paragraph 7.
- For the purposes of this paragraph 12 and for the avoidance of doubt, where a Response Contract is formed with respect to a Response Unit which is not registered as a BM Unit and with a Contracted Quantity which is less than the aggregate Registered Quantity of each component Eligible Asset, then the making available and/or delivery of services by the Service Provider to NGESO or a third party from such Eligible Assets or any of them with respect to any or all of that excess capacity shall be deemed to impair, and be inconsistent or in conflict with, the delivery of the applicable Auction Product pursuant to such Response Contract unless such excess capacity is

demonstrated to **NGESO**'s reasonable satisfaction to be separately **Metered** so as to enable the production of **Operational Data** and **Performance Data** pursuant to paragraph 15.

13. Communications

- Any communications required by these **Response Service Terms** to be given in writing shall unless otherwise provided in this paragraph 13 be made and deemed to have been received in accordance with paragraph 26 (*Notices*) save as may be otherwise agreed by the **Parties**.
- The **Parties** consent to the recording of all telephone conversations between them relating in whole or in part to these **Response Service Terms**, and each **Party** agrees to notify its employees of that consent and obtain their consent to that recording if required by **Law**.
- All notifications to be made by the **Service Provider** with respect to any unavailability (and restoration of availability) of a **Response Unit** to provide the applicable **Auction Product(s)** pursuant to paragraph 5 shall be made as part of **Operational Data** using a **Data Concentrator** (unless otherwise provided in paragraph 15).
- All **Operational Baselines** prepared by a **Service Provider** pursuant to paragraph 6.2 shall be submitted by the **Service Provider** to **NGESO** in accordance with paragraphs 6.3 or 6.4 (as applicable).

14. Termination of Response Contracts

- 14.1 Either Party shall have the right to terminate a Response Contract in the circumstances set out in paragraph 8.1 of the prevailing Common Flexibility Service Terms and Conditions as if paragraphs 8.1 and 8.2 were set out in full herein.
- Without prejudice to paragraph 14.1, and in addition to any other rights of termination available under the Response Procurement Documentation, NGESO may in its absolute discretion terminate a Response Contract in respect of a Response Unit with immediate effect by notice in writing to the Service Provider in the following circumstances:-
 - where the Service Provider is in material breach of a warranty or declaration given as part of the Registration and Pre-Qualification Procedure or under any of the Response Procurement Documentation;
 - ii. where NGESO (acting reasonably) determines that the Response Unit, and/or one or more Eligible Assets comprising the Response Unit, is not ready for commercial operation and/or delivery of the applicable Auction Product; or
 - iii. where the **Service Provider** fails to comply in any material respect with its obligations under the **Testing Rules** including where **NGESO** determines (acting reasonably) that the **Service Provider's Independent Technical Expert** is failing to meet the required technical standard and/or is not sufficiently independent (each as defined in the **Testing Rules**).
- Paragraphs 8.4 to 8.6 inclusive of the prevailing **Common Flexibility Service Terms and Conditions** shall apply as if set out in full herein.

15. Monitoring and Metering Data

Operational data

- To enable NGESO to verify the Operational Baseline and facilitate calculation of Availability Payments in accordance with paragraph 7 and Schedule 3, and unless and to the extent otherwise directed by NGESO, the Service Provider shall procure and submit to NGESO, on a continuous basis and with a maximum delay of five (5) seconds, the following data ("Operational Data") for each Response Unit, all at a granularity of one (1) measurement per second (1 Hz):-
 - date/time stamp;
 - ii. whether or not the **Response Unit** is available for the applicable **Auction Product(s)** pursuant to paragraph 5;

- iii. whether or not the **Response Unit** is the subject of a **Disarming Instruction**;
- iv. Active Power Output or Demand (as the case may be) shown by Metered Data; and
- v. where the Response Unit is Energy Limited, its State of Energy in MWh (Active Power Output and Demand).
- 15.2 All Operational Data shall be submitted using such means as NGESO may specify, and shall cover the entirety of each Contracted Service Period together also with each Settlement Period which falls immediately before and after.

Performance data

- In addition, and without limiting paragraph 15.1, to enable NGESO to monitor the delivery of Response pursuant to a Response Contract and to facilitate calculation of Availability Payments in accordance with paragraph 7 and Schedule 3, the Service Provider shall procure and retain (for a period of not less than three (3) months) the data specified or referred to in paragraph 15.4 ("Performance Data") and shall submit the Performance Data to NGESO by electronic transfer on an hourly basis using a Data Concentrator throughout the Contracted Service Period.
- Unless otherwise specified by NGESO in writing from time to time, whether or not the Response Unit is the subject of a Disarming Instruction, the Performance Data shall comprise (at a granularity of twenty (20) measurements per second (20 Hz) or alternatively in the case of Dynamic Regulation (but only where not Stacked with another Auction Product), two (2) measurements per second (2 Hz), for each Response Unit:-
 - date/time stamp;
 - ii. Input Frequency (for one of the relevant Eligible Assets);
 - iii. whether or not the **Response Unit** is available for the applicable **Auction Product(s)** pursuant to paragraph 5;
 - iv. Active Power Output or Demand (as the case may be) shown by Metered Data;
 - v. where the Response Unit is Energy Limited, its State of Energy in MWh (Active Power Output and Demand);
 - vi. the **Performance Baseline**, which shall update any **Operational Baseline**, and shall be either an integer or a value with up to four (4) decimal places; and
 - vii. the status of the Response Unit as either armed or disarmed.
- 15.5 All Operational Data and Performance Data to be provided by the Service Provider pursuant to this paragraph 15:
 - i. shall be provided where applicable at an aggregate level for each Response Unit; and
 - ii. shall be to a margin of error of 0.001 Hz for **System Frequency** and one percent (1%) for **Metered Data**.

Publication of data

- 15.6 For the purposes of paragraph 22 (*Confidentiality*) the **Service Provider** consents to **NGESO** publishing all **Operational Data** and **Performance Data** on its website in a non-anonymised format.
 - Delivery Failure Report
- Where in relation to any one or more **Settlement Periods** in a **Contracted Service Period** the **Availability Payment** calculated for a **Service Provider** is affected by an active K factor (as more particularly described in Schedule 3), then no later than five (5) **Business Days** following request from **NGESO** the **Service Provider** shall provide to **NGESO** a report in writing (in such form as **NGESO** may reasonably require) setting out in reasonable detail an explanation for the underlying performance of the relevant **Response Unit(s)** attributed to such K factor.

Measurement of frequency

15.8 For the purposes of this paragraph 15, the **Parties** agree that **System Frequency** shall be measured in accordance with the **Frequency Measurement Standard**.

Heartbeat Signals

- In addition to Operational Data and Performance Data, the Service Provider shall procure and submit to NGESO, throughout each Contracted Service Period and in relation to each relevant Response Unit, a Heartbeat Signal meeting the requirements of paragraph 15.10.
- 15.10 Heartbeat Signals shall be submitted to NGESO at intervals of no more than five (5) minutes, and:
 - i. where the **Response Unit** is **BM Participating**, in accordance with [the relevant **Heartbeat** Signals guidance¹]; and
 - ii. where the **Response Unit** is not **BM Participating**, in accordance with the **ASDP Documentation**.

De-registration

15.11 Without prejudice to any relevant provision of the **Procurement Rules**, should the **Service Provider** fail to meet any of the obligations set out in this paragraph 15 (in whole or in part) **NGESO** reserves the right to de-register the **Service Provider** as a **Registered Service Provider** and/or a **Registered Response Participant** and/or disqualify any relevant **Eligible Assets** and/or **Response Units** from participating in **Auctions**.

16. ABSVD

16.1 For the purposes of the ABSVD Methodology Statement, the Service Provider hereby consents (where applicable for and on behalf of the Lead Party of all relevant BM Units) to all and any energy volumes associated with delivery of Response pursuant to a Response Contract not being included within the Applicable Balancing Services Volume Data save where the Response Unit is BM Participating (for the avoidance of doubt as a Primary BM Unit) in which case energy volumes associated with delivery of Response pursuant to each Response Contract will be included within the Applicable Balancing Services Volume Data (separately, where Auction Products are Stacked).

17. Force Majeure

17.1 Save for paragraphs 10.2.2 and 10.4 which shall not apply, paragraph 10 of the prevailing **Common Flexibility Service Terms and Conditions** shall apply as if set out in full herein.

18. Liability, Indemnity and Insurance

18.1 Paragraph 11 of the prevailing Common Flexibility Service Terms and Conditions shall apply as if set out in full herein.

19. Records and Audits

19.1 Paragraph 5 of the prevailing **Common Flexibility Service Terms and Conditions** shall apply as if set out in full herein.

20. Assignment

20.1 Paragraph 12 of the prevailing Common Flexibility Service Terms and Conditions shall apply as if set out in full herein.

21. Transfer of Response Contracts

21.1 At any time during the subsistence of a Response Contract, a Service Provider (the "Primary Service Provider") may nominate another Registered Response Participant (the "Secondary

¹ Heartbeat Signals guidance for Response Units that are BM Participating is to be provided by NGESO in due course.

- **Service Provider**") to discharge its obligations to **NGESO** with respect to the delivery of **Response** in the applicable **Contracted Service Period** pursuant to that **Response Contract**.
- The effect of any such nomination once validated by **NGESO** pursuant to this paragraph 21 is to treat delivery of **Response** from one or more **Response Units** registered to the **Secondary Service Provider** as if delivered by the **Primary Service Provider** from its **Response Unit** for the purposes of these **Response Service Terms**.
- 21.3 No nomination shall be valid unless:
 - i. both entitles are Registered Response Participants;
 - ii. the Secondary Service Provider has Eligible Assets which are Registered to it and allocated to one or more Response Units pursuant to the Procurement Rules with sufficient aggregate Registered Quantity and proven capability to deliver the applicable Auction Product to enable the Response Contract to be discharged during the applicable Contracted Service Period;
 - the specified **Transfer Period** during which the nomination is to be effective is a period which comprises the entire **Contracted Service Period** created by a subsisting **Response Contract** to which the **Primary Service Provider** is a party; and
 - iv. the nomination is validly notified to **NGESO** pursuant to paragraphs 21.4, 21.5 and 21.6 and the **Transfer Notice** validated by **NGESO**.

Transfer Notices

- Each nomination shall be notified to **NGESO** by the **Primary Service Provider** by no later than one (1) hour prior to commencement of the applicable **Contracted Service Period**, and each such nomination is referred to in these **Response Service Terms** as a "**Transfer Notice**".
- 21.5 Unless otherwise specified in writing by NGESO from time, each Transfer Notice shall comprise the entirety of a Contracted Service Period, and shall specify:
 - i. the identity of the Primary Service Provider and Response Unit; and
 - ii. the identity of the Secondary Service Provider and its Response Unit(s) and Eligible Assets.
- 21.6 Each nomination shall comprise the entire Contracted Quantity associated with the Response Contract during the relevant Transfer Period, and for the avoidance of doubt the Contracted Quantity shall not be capable of being split amongst two or more Secondary Service Providers.
- 21.7 In giving a **Transfer Notice**, the **Primary Service Provider** warrants that the **Secondary Service Provider** accepts the nomination.
- 21.8 NGESO shall notify the Primary Service Provider as soon as reasonably practicable following receipt of the Transfer Notice whether or not the Transfer Notice has been validated. In the absence of any notification by NGESO of validation of the Transfer Notice by commencement of the relevant Contracted Service Period the Transfer Notice shall be deemed not to have been validated.
- Where in NGESO's reasonable opinion the delivery of Response pursuant to the Response Contract during the Transfer Period by the Secondary Service Provider's designated Response Unit(s) would or might endanger operational security within the meaning of the Electricity Transmission System Operation Regulation, then NGESO shall so notify both Registered Response Participants whereupon the Transfer Notice shall be deemed withdrawn.
- 21.10 A Transfer Notice shall be invalid if the Secondary Service Provider's designated Response Unit or any Eligible Asset allocated to it is the subject of a Response Contract for the same Contracted Service Period, in which case NGESO shall so notify both whereupon the Transfer Notice shall be deemed withdrawn.

Cancellation Notice

21.11 A Transfer Notice may be cancelled by the Primary Service Provider (but not under any circumstances by the Secondary Service Provider) by notification to NGESO in writing ("Cancellation Notice") specifying the date and time form which the cancellation is to be effective.

Effect of Transfer Notice

21.12 For the duration of each **Transfer Period** (or any earlier period where the **Transfer Period** comes to an end pursuant to the foregoing provisions), **NGESO** consents to the **Primary Service Provider**'s obligation to deliver **Response** pursuant to the relevant **Response Contract** being discharged on its behalf by the **Secondary Service Provider** from its **Response Unit(s)**.

Form of notifications

21.13 All **Transfer Notices** and **Cancellation Notices** and other notifications related thereto between the **Parties** referred to in this paragraph 21 shall be made using the method of communication specified from time to time by **NGESO**.

22. Confidentiality

The provisions of paragraph 12 of the prevailing Common Flexibility Service Terms and Conditions shall apply to all and any information provided by NGESO or any Registered Response Participant to the other (whether orally or in writing) pursuant to or in connection with these Response Service Terms as if set out in full herein.

23. Intellectual Property Rights

The provisions of paragraph 14 of the prevailing **Common Flexibility Service Terms and Conditions** shall apply to all **Intellectual Property Rights** owned by or licensed to either **Party** as if set out in full herein.

24. Data Protection

24.1 The provisions of paragraph 15 of the prevailing Common Flexibility Service Terms and Conditions shall apply as if set out in full herein.

25. Modern Slavery, Anti-bribery and Living Wage

- The provisions of paragraph 16 of the prevailing **Common Flexibility Service Terms and Conditions** shall apply as if set out in full herein, and without limitation as at the date of formation of each **Response Contract** the **Service Provider** warrants, represents and undertakes to **NGESO** in the manner set out in paragraph 16.1 thereof and indemnifies **NGESO** as provided in paragraphs 16.2 and 16.7 thereof.
- 25.2 Any breach of this paragraph 25 by the **Service Provider** shall be deemed a material breach of all and any relevant **Response Contracts** for the purposes of paragraph 14.1.

Notices

- Save to the extent the manner of communication between the **Parties** is otherwise stipulated in these **Response Service Terms**, paragraph 17 of the prevailing **Common Flexibility Service Terms and Conditions** shall apply to any notice required to be submitted under these **Response Service Terms** by either **NGESO** or the **Registered Response Participant** to the other as if set out in full herein.
- For the purposes of paragraph 26.1, the relevant contact details and addresses of each **Party** shall be those notified from time to time by that **Party** to the other pursuant to the **Registration and Pre-Qualification Procedure.**

27. Dispute Resolution

The provisions of paragraph 18 of the prevailing **Common Flexibility Service Terms and Conditions** shall apply in relation to any dispute or difference of whatever nature however arising under, out of, or in connection with these **Response Service Terms** as if set out in full herein, save that:-

- no Party shall have any right to refer any dispute to an Expert for determination except where the dispute is stated in these Response Service Terms to be referable to an Expert for determination or otherwise agreed in writing by the Parties to be so referable;
- ii. nothing in this paragraph 27.1 shall prevent the **Parties** from agreeing to resolve any dispute or difference through the courts in which case paragraph 28.2 shall apply; and
- where any dispute is referred to arbitration, the rules of the Electricity Arbitration Association shall apply unless otherwise agreed in writing by the **Parties** (and paragraph 18 of the prevailing **Common Flexibility Service Terms and Conditions** shall be read and construed accordingly).

28. Governing Law and Jurisdiction

- Any claim, dispute or matter (whether contractual or non-contractual) arising under or in connection with these **Response Service Terms** or their enforceability shall be governed by and construed in accordance with the laws of England and Wales.
- 28.2 Subject always to paragraph 27.1, NGESO and each Registered Response Participant submits to the exclusive jurisdiction of the courts of England and Wales over any claim, dispute or matter arising under or in connection with these Response Service Terms or their enforceability and waives any objection to proceedings being brought in such courts or on the grounds that proceedings have been brought in an inconvenient forum.

29. Severance

29.1 The provisions of paragraph 19 of the prevailing Common Flexibility Service Terms and Conditions shall apply as if set out in full herein.

30. Third Party Rights

The provisions of paragraph 20 of the prevailing **Common Flexibility Service Terms and Conditions** shall apply as if set out in full herein with the exception of the words "other than the Distribution and Transmission Licensees (the Company) who shall be entitled to independently enforce all of the terms of the Contract".

31. No Agency or Partnership

The provisions of paragraph 21 of the prevailing **Common Flexibility Service Terms and Conditions** shall apply as if set out in full herein.

32. Waiver

32.1 The provisions of paragraph 22 of the prevailing Common Flexibility Service Terms and Conditions shall apply as if set out in full herein.

33. Entire Agreement

The provisions of paragraph 23 of the prevailing **Common Flexibility Service Terms and Conditions** shall apply as if set out in full herein.

34. EMR

- Notwithstanding any confidentiality obligations and any restriction on the use or disclosure of information set out in the **Response Procurement Documentation**, the **Services Provider** consents to **NGESO** and each of its subsidiaries using all and any information or data supplied to or acquired by it in any year under or in connection with any **Balancing Services Contract** for the purpose of carrying out its **EMR Functions**.
- **34.2** For the purposes of this paragraph 34 only:-

- i. **"AF Rules"** has the meaning given to "allocation framework" in section 13(2) of the Energy Act 2013;
- ii. **"Capacity Market Rules"** means the rules created pursuant to section 34 of the Energy Act 2013 as modified from time to time in accordance with The Electricity Capacity Regulations 2014;
- iii. **"EMR Functions"** has the meaning given to "EMR functions" in Chapter 5 of Part 2 of the Energy Act 2013; and
- iv. "EMR Document" means The Energy Act 2013, The Electricity Capacity Regulations 2014, the Capacity Market Rules, The Contracts for Difference (Allocation) Regulations 2014, The Contracts for Difference (Electricity Supplier Obligation) Regulations 2014, The Contracts for Difference (Definition of Eligible Generator) Regulations 2014, The Electricity Market Reform (General) Regulations 2014, the AF Rules and any other regulations or instruments made under Chapter 2 (contracts for difference), Chapter 3 (capacity market) or Chapter 4 (investment contracts) of Part 2 of the Energy Act 2013 which are in force from time to time.



SCHEDULE 1 – DEFINED TERMS

Part 1

"ASDP Documentation"	the prevailing documents published by NGESO from time to time entitled "ASR Frequency Response System Set-up for Ancillary Service Provider (DM/DR/DC)" and "ASDP Service Provider — Web Services Specification Version 3", one or both of which containing the prescribed format and content of Non-BM Data Submissions and Heartbeat Signals from Response Units which are not BM Participating;
"Availability Payment"	the Settlement Value for an Auction Product calculated in accordance with Schedule 3;
"Cancellation Notice"	shall have the meaning given to it in paragraph 21.1;
"Contracted Service"	a Response Service the subject of a Response Contract;
"Disarming Instruction"	shall have the meaning given to it in paragraph 6.14;
"Deadband"	Frequency deviations between but not including +0.015 Hz and -0.015 Hz in each case from the Target Frequency ;
"Dynamic FFR"	shall mean the Balancing Service described as "dynamic Response" in the document entitled "Firm Frequency Response (Dynamic) Tender Rules and Standard Contract Terms Issue #11" as published by NGESO from time to time;
"EAC Go-Live Date"	shall have the meaning given to it in the EAC Procurement Rules;
"EAC Procurement Rules"	the document entitled "Reserve/Response Services Procurement Rules" published by NGESO on or prior to the Effective Date;
"Effective Date"	shall have the meaning given to it in the EAC Procurement Rules;



"Heartbeat Signal"	shall have the meaning given to it in the relevant ASDP Documentation [and Heartbeat Signals guidance ²];
"Monthly Statement"	shall have the meaning given to it in paragraph 1 of Schedule 4;
"Operational Data"	shall have the meaning given to it in paragraph 15.1;
"Performance Data"	shall have the meaning given to it in paragraph 15.4;
"Primary Service Provider"	shall have the meaning given to it in paragraph 21.1;
"Procurement Rules"	either the Response Procurement Rules or, from and subject to the EAC Go-Live Date, the EAC Procurement Rules;
"Re-Arming Instruction"	shall have the meaning given to it in paragraph 6.14;
"Response Service Window"	shall have the meaning given to it in the EAC Procurement Rules;
"Secondary Service Provider"	shall have the meaning given to it in paragraph 21.1;
"Stacking" or "Stacked"	with respect to any Response Unit and Service Period, that more than one Balancing Service is provided simultaneously (for the avoidance of doubt in the case of Response Services, each under a separate Response Contract);
"Static FFR"	shall mean the Balancing Service described as "Static FFR Service" in the document entitled "Static FFR Procurement Rules" as published by NGESO from time to time;
"Total HF Contracted Quantity"	for any Response Unit and Settlement Period, the sum of the Contracted Quantities of each of DC-high, DM-high and DR-high (which may, for the avoidance of doubt, be zero);
"Total LF Contracted Quantity"	for any Response Unit and Settlement Period, the sum of the Contracted Quantities of each of DC-low, DM-low and DR-low (which may, for the avoidance of doubt, be zero);
"Transfer Notice"	shall have the meaning given to it in paragraph 21.4;

-

² Heartbeat Signals guidance for Response Units that are BM Participating is to be provided by NGESO in due course.

"Transfer Period"	shall mean the period described as such in a				
	Transfer Notice as may be shortened upon				
	the cancellation or withdrawal of that Transfer Notice or otherwise in accordance with paragraph 21.				

Part 2

"Auction Product"	a Response Product;
"Contracted Quantity"	in respect of any Response Unit, Auction Product and Contracted Service Period, the amount of Response (MW) which a Service Provider has agreed to provide as an Auction Product in accordance with a Response Contract;
"Contracted Response Energy Volume"	in relation to any Response Unit and Contracted Service Period, the volume of stored Active Energy (MWh) (or capability to store energy) that a Response Unit should be capable of delivering before becoming unavailable due to exhaustion (calculated as the sum of the Contracted Quantity multiplied by the Delivery Duration for each Auction Product);
"Contracted Service Period"	a Response Service Window the subject of a Response Contract;
"Data Concentrator"	a software platform utilised by NGESO for the receipt of Operational Data;
"Delivery Duration"	in relation to any Response Unit and Contracted Service Period, the time over which the Contracted Quantity must be capable of being delivered so as to derive the Contracted Response Energy Volume;

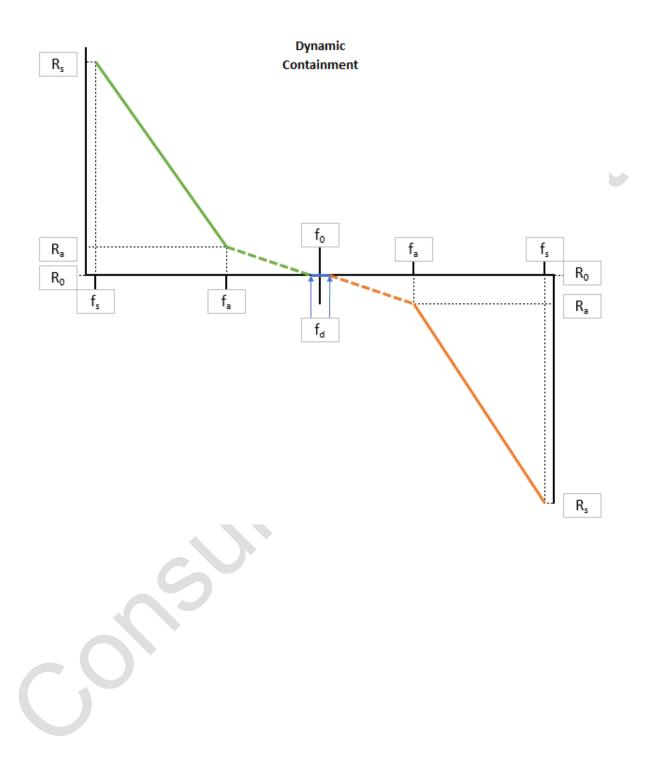
"Energy Limited"	a classification given in the Registration and Pre-Qualification Procedure to any Auction Unit comprised of one or more Eligible Assets:-
	 (a) which creates its store of energy by using power ultimately drawn from the National Electricity Transmission System; and (b) whose State of Energy at the start of a relevant Service Period is insufficient to provide full delivery of the Contracted Quantity for the duration of that Service Period;
"Energy Recovery"	in relation to any Response Unit which is Energy Limited and to any Contracted Service Period, the minimum volume of Active Energy (MWh) capable of being recovered by way of State of Energy management in a single Settlement Period, calculated as twenty percent (20%) of Contracted Response Energy Volume;
"Frequency Deviation"	as defined in the CUSC;
"Frequency Measurement Standard"	the prevailing document titled "Frequency Measurement Standard" published by or on behalf of NGESO from time to time;
"Grid Supply Point"	as defined in the Grid Code ;
"Independent Technical Expert"	an experienced technical expert with expertise in the operation of demand side response (DSR) or generating units or electricity Interconnectors (as the case may be), independent of the prospective Service Provider and engaged by it at its expense to carry out a technical assessment and prepare a test certificate, all as more particularly described in the Testing Rules;

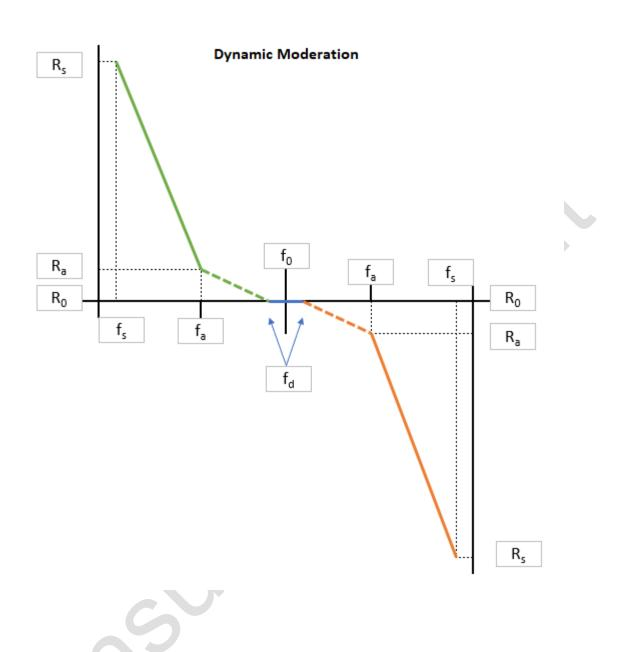
"Maximum Ramp Rate"	in relation to any Response Unit which is Energy Limited and to any Contracted Service Period, the maximum ramp rate permitted at any point within an Operational Baseline and Performance Baseline, calculated as five percent (5%) of Contracted Quantity, as more particularly referred to in these Response Service Terms;
"Metered"	the meaning given to it in the Balancing Services Glossary of General Terms and Rules of Interpretation;
"Metered Data"	the meaning given to "metered data" in Section R of the Balancing and Settlement Code (BSC), which may additionally include data derived from any such Metered Data pursuant to a methodology which may be approved by NGESO for such purpose from time to time;
"Non-BM Data Submission"	a notification from a Service Provider to NGESO giving prevailing operational and other information with respect to a Response Unit as more particularly described in these Response Service Terms;
"Operational Baseline"	the Service Provider's best estimate of Active Power Output or Demand from or attributable to a Response Unit in any Settlement Period, as notified to NGESO in accordance with these Response Service Terms;
"Performance Baseline"	in relation to any Response Unit, the intended operating profile where applicable prior to the delivery of the applicable Auction Product (being a level (which may be zero) of Output or Demand and which, where applicable, shall be an aggregate operating profile across all Eligible Assets);
"Proceedings"	as defined in paragraph 12 (Governing law and jurisdiction) of the Balancing Services General Terms and Conditions;
"Registered Quantity"	in relation to any Eligible Asset and Auction Product, its Maximum Registered Product Capacity as validated by NGESO;

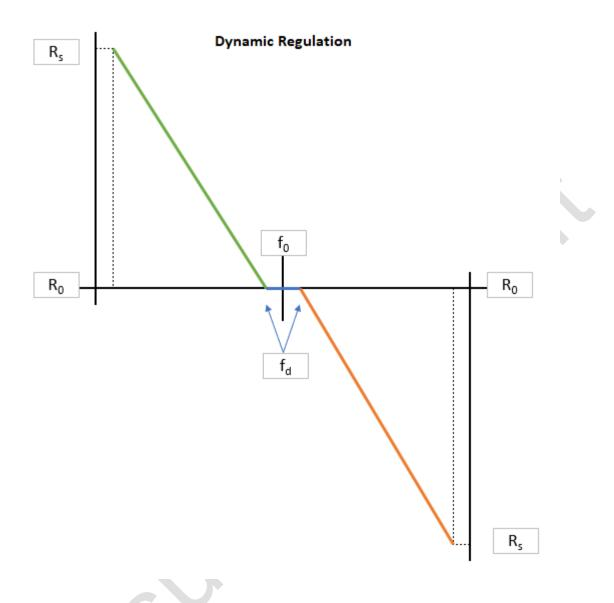
"Registered Response Participant"	a Registered Service Provider who has registered with NGESO pursuant to the Registration and Pre-Qualification Procedure as eligible to participate in the procurement of an Auction Product, which shall include acceding to the Response Procurement Documentation;
"Registered Service Provider"	an entity who has submitted the relevant registration documents and to whom NGESO has confirmed is subsequently registered as such in each case pursuant to the Registration and Pre-Qualification Procedure;
"Registration and Pre-Qualification Procedure"	the procedure and processes described in Schedule 2 of the Procurement Rules ;
"Response Procurement Documentation"	these Response Service Terms together also with the Procurement Rules, the Balancing Services General Terms and Rules of Interpretation, the Common Flexibility Service Terms and Conditions (to the extent that any of its provisions are incorporated by any of the other Response Procurement Documentation into such document(s)) and such other document(s) as NGESO any designate from time to time as comprising a part of the Response Procurement Documentation;
"Response Service(s)"	the Auction Products or any of them;
"Response Service Terms"	this document as published by NGESO from time to time;
"Response Unit"	an Auction Unit the subject of a Response Contract;
"Service Period"	a Response Service Window;
"Service Provider"	with respect to any Response Contract, the applicable Registered Response Participant;
"Stacking Guidance"	the prevailing document titled "Unlocking Stacking of BOAs with Frequency Response Services" published by or on behalf of NGESO from time to time setting out the rules for Stacking of Response Services with offers and bids in the Balancing Mechanism;

"State of Energy"	the prevailing state of charge of a battery representing its available Active Power Output and Demand ;
"Testing Rules"	the rules for testing Eligible Assets forming part of the Registration and Pre-Qualification Procedure as described in Schedule 5 of these Response Service Terms.

SCHEDULE 2 - CAPABILITY DATA TABLES







NOTE: the above assumes no deviation from **Operational Baseline** within the **Deadband** and should be read subject to paragraph 6.11vi.

Service parameters

The service parameters below are included solely for the interpretation and understanding of the above tables and the formulae in Schedule 3. In the event of any conflict or inconsistency between these service parameters and terminology used or defined elsewhere in the **Response Procurement Documentation**, the former shall prevail.

	Value (possible range)					
Parameter	Description	I.D	DC	DM	DR	Comment
Frequency & delivery quantity parameters						
Nominal frequency	Statutory system frequency for GB	fn	50 Hz	50 Hz	50 Hz	
Target frequency	System frequency that NGESO aims to achieve	fo	50 Hz	50 Hz	50 Hz	
Dead-band frequency range	Frequency range over which the service does not deliver	fa	fo- 0.015Hz to fo+ 0.015Hz	fo- 0.015Hz to fo+ 0.015Hz	fo- 0.015Hz to fo+ 0.015Hz	This has been specified to align with Article 154, Annex 5 of the System Operator Guidelines (as converted into Retained EU Law). Active power delivery will commence at fd
Knee-point frequency	Frequency set point which defines the beginning of the delivery curve	fa	fn +/- 0.2 Hz	fn +/- 0.1 Hz	not applicable	The knee point describes where delivery of the service begins.
Full delivery frequency (saturation)	Frequency set point at which the service must deliver full contracted quantity (Qcontract(h,l)	fs	fn +/- 0.5 Hz	fn +/- 0.2 Hz	f _n +/- 0.2 Hz	At this frequency set point the service must deliver the full contracted quantity.
Quantity at target and Deadband	The percentage amount of	Ro	0 %	0 %	0 %	

	Value (possible range)						
Parameter	Description	I.D	DC	DM	DR	Comment	
	Q _{contract} to be delivered at f ₀ and f _d						
Quantity at knee-point	The percentage amount of Q _{contract} to be delivered at f _a	Ra	5%	5%	not applicable	The delivery profile is linear between fd and fa	
Quantity at saturation	The percentage amount of Q _{contract} to be delivered at f _s	Rs	100 %	100 %	100 %	At the full delivery frequency the service must deliver 100 % of the contracted quantity.	
Contract quantity parameters			٠. (
Contracted quantity	The amount of service that a provider is contracted to deliver. Can be either high or low frequency, or both.	Qcontract (h,l)	Min 1MW	Min 1MW	Min 1MW	h refers to contracted quantity for high frequency service. I refers to contracted quantity for low service. This is the Contracted Quantity	
Contracted LF quantity	The quantity of LF service that a provider is contracted to deliver	Р	Min 1MW	Min 1MW	Min 1MW	Is equivalent to Q _{contract} (I)	
Contracted HF quantity	The quantity of HF service that a provider is contracted to deliver	Q	Min 1MW	Min 1MW	Min 1MW	Is equivalent to Qcontract(h)	
Energy limited parameters							

		Value (possible range)				
Parameter	Description	I.D	DC	DM	DR	Comment
Delivery duration	Time that an energy limited provider must be capable of sustained delivery of Qcontract(h,l)	Tsus	15 minutes	30 minutes	60 minutes	
Contracted Response Energy Volume	The volume of stored energy required to be delivered before State of Energy management is required to avoid unavailability	VmaxC(h,I				This is NOT the maximum energy volume that could be delivered over the duration of a Contracted Service Period.
Energy recovery	The minimum volume of energy recovery possible (by submission of Operational Baseline) in a single settlement period. As a percentage of V _{maxC(h,l)}	Vrec(h,l)	20%	20%	20%	Applicable only to energy limited providers. This equates to 3 minutes of energy when T _{sus} is 15 minutes.
Response delivery parameters						
Max initiation time	The maximum time between a change in frequency and change in the delivery of response	Timax	0.5 s	0.5 s	2 s (or 0.5 s when Stacked with DC and/or DM)	The provider must begin their response to a change in frequency between 0 s and Timax after the deviation occurred.

	Value (possible range)							
Parameter	Description	I.D	DC	DM	DR	Comment		
Max time to full delivery	The maximum time between frequency deviation occurring and delivery of the saturation quantity (R _s)	Тамах	1 s	1 s	10 s (or 1s when stacked with DC and/or DM)	For a change in frequency that requires a change in response from 0 to R _s , this is the maximum time it should take.		
Lag upper bound tolerance	Maximum initiation time tolerance		0.05 s	0.05 s	Not applicable			
			. (
Ramp time upper bound	The upper time bound of start of delivery to delivery of full contracted quantity	tr _{max}	0.5 s	0.5 s	8 s	Equivalent to $(T_{dMAX} - T_{iMAX})$. If the provider initiates response at latest possible time, this is the longest duration that a response unit can reach saturation quantity (R_s) output after initiation at the max initiation time.		
Maximum ramp rate for Baselines	The maximum ramp rate per minute permitted at any point within a baseline submitted by an energy limited provider as a percentage of contracted	RR _{bp(h.l)}	publish from	5% per minute (or such higher integer as NGESO may publish from time to time)	5% per minute (or such higher integer as NGESO may publish from time to time)	The ramp rate limit can be calculated from the contracted quantity. There will be a different maximum ramp rate if the volumes of high/low response are different.		

		Value (possible range)				
Parameter	Description	I.D	DC	DM	DR	Comment
	quantity Q _{contract} (h,l)					
Error tolerance for full payment	The response error up to and including where no performance payment penalties are applied.	A	0.03	0.03	when	For DC and DM, this is an error of 3% of contracted quantity. See Schedule 3.
Error limit for zero payment	The response error at and above which performance payment penalties are 100%.	В	0.07	0.07	0.25 (or 0.07 when Stacked with DC and/or DM)	For DC and DM, this is an error of 7% of contracted quantity (with linear interpolation of penalties between 3% and 7%) See Schedule 3.
Grace Period for change between Response Contracts						
Grace period 1	After a response unit begins delivery, after a period of missing data, or after switching from unavailable to available		0.55 s	0.55 s	2 s (of 0.55 s when Stacked with DC and/or DM)	The upper and lower performance bounds wil be set to P and - Q respectively
Grace period 2	To allow time to change from one Response Contract (or from Dynamic		2 s	2 s	10 s (or 2 s when Stacked with DC and/or DM)	The performance bounds will be calculated for 2 seconds after the change using whichever of the

	Value (possible range)					
Parameter	Description	I.D	DC	DM	DR	Comment
	FFR or Static FFR) to another Response Contract					contracts gives the lower bound, and the higher upper bound.
Error tolerance	Error tolerance for the scaled error		0.25	0.25	0.25	The performance will be assumed to be 100% during the grace period provided that the scaled error is below 25%.
Rolling minimum window length	Time window length for the rolling minimum error	e_{win}	0.2 s	0.2 s	2 s (or 0.2 s when Stacked with DC and/or DM)	

General dynamic service delivery curve

The service delivery curves for DC, DM and DR are generalised in Error! Reference source not found..

Table 1: DC, DM and DR delivery curve values vs frequency.

f	DC	DM	DR
49.5	100.00%	100.00%	100.00%
49.8	5.00%	100.00%	100.00%
49.9	2.30%	5.00%	45.95%
49.985	0.00%	0.00%	0.00%
50.015	0.00%	0.00%	0.00%
50.1	-2.30%	-5.00%	-45.95%
50.2	-5.00%	-100.00%	-100.00%
50.5	-100.00%	-100.00%	-100.00%

Calculation of the general delivery curve is described in this section. The general delivery curve is the delivery profile of the **Contracted Service** or the allowed combination of **Contracted Services**.

The general delivery curve depends on the proportion of each volume of **Contracted Service** to be delivered. The derivation can be achieved by assigning a volume factor to each of the **Contracted Services** based on the total volume contracted. The **Contracted Quantity** for each **Contracted Service** is defined as:

$$DC Low volume = V_{DCL}$$

 $DC\ High\ volume = V_{DCH}$

DM Low volume =
$$V_{DML}$$

DM High volume = V_{DMH}
DR Low volume = V_{DRL}
DR High volume = V_{DRH}

Then for a Contracted Service which is Stacked, the total volume is:

$$Total\ Low\ volume\ = V_{DCL} + V_{DML} + V_{DRL} = TV_{L}$$

$$Total\ High\ volume\ = V_{DCH} + V_{DMH} + V_{DRH} = TV_{H}$$

Note that for **Response Services** which are not the subject of a **Response Contract**, the corresponding volumes should be set up to zero. To derive the general service curve, the factor of each service volume is calculated in relation to the total volume:

DC Low service volume factor
$$=\frac{V_{DCL}}{TV_L} = VF_{DCL}$$

DC High service volume factor $=\frac{V_{DCH}}{TV_H} = VF_{DCH}$

DM Low service volume factor $=\frac{V_{DML}}{TV_L} = VF_{DML}$

DM High service volume factor $=\frac{V_{DMH}}{TV_H} = VF_{DMH}$

DR Low service volume factor $=\frac{V_{DRL}}{TV_L} = VF_{DRL}$

DR High service volume factor $=\frac{V_{DRH}}{TV_H} = VF_{DRH}$

such that:

$$VF_{DCL} + VF_{DML} + VF_{DRL} = 1$$

$$VF_{DCH} + VF_{DMH} + VF_{DRH} = 1$$

representing the saturation level. Then based on **Error! Reference source not found.**, the general service d elivery curve is derived in **Error! Reference source not found.** as a percentage of delivery.

Table 2: General service delivery curve as percentage of delivery

f	DC	DM	DR	General Service
49.50	100%	100%	100%	$(100\% * VF_{DCL}) + (100\% * VF_{DML}) + (100\% * VF_{DRL})$
49.80	5%	100%	100%	$(5\% * VF_{DCL}) + (100\% * VF_{DML}) + (100\% * V_{DRL})$
49.90	2.30%	5%	45.95%	$(2.3\% * VF_{DCL}) + (5\% * VF_{DML}) + (45.95\% * VF_{DRL})$
49.985	0%	0%	0%	$(0\% * VF_{DCL}) + (0\% * VF_{DML}) + (0\% * VF_{DRL})$
50.015	0%	0%	0%	$-(0\% * VF_{DCH}) - (0\% * VF_{DMH}) - (0\% * VF_{DRH})$
50.10	-2.3%	-5%	-45.95%	$-(2.3\% * VF_{DCH}) - (5\% * VF_{DMH}) - (45.95\% * VF_{DRH})$
50.20	-5%	-100%	-100%	$-(5\% * VF_{DCH}) - (100\% * VF_{DMH}) - (100\% * V_{DRH})$
50.50	-100%	-100%	-100%	$-(100\% * VF_{DCH}) - (100\% * VF_{DMH}) - (100\% * VF_{DRH})$

Error! Reference source not found. shows the general delivery curve for DC,DM and DR **Stacked**. Note that this curve assumes equal contracted volume across the three **Response Services**.

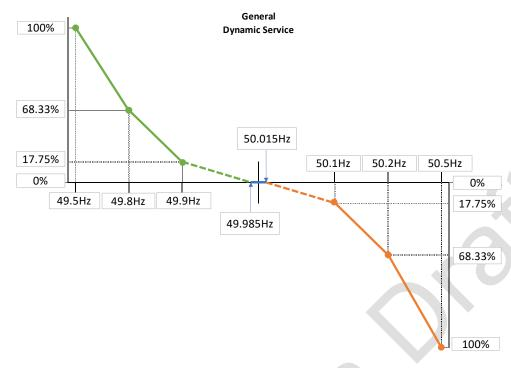


Figure 1: General delivery curve for DC, DM and DR stacked as percentage of delivery.

Error! Reference source not found. shows the calculation of the general service delivery curve using c ontracted volumes **Error! Reference source not found.**.

Table 3: Stacked service curve as volume contracted.

f	GeneralService
49.50	$TV_L \times ((100\% \times VF_{DCL}) + (100\% \times VF_{DML}) + (100\% \times VF_{DRL}))$
49.80	$TV_L \times ((5\% \times VF_{DCL}) + (100\% \times VF_{DML}) + (100\% \times VF_{DRL}))$
49.90	$TV_L \times ((2.3\% \times VF_{DCL}) + (5\% \times VF_{DML}) + (45.95\% \times VF_{DRL}))$
49.985	0%
50.015	0%
50.10	$TV_H \times (-(2.3\% \times VF_{DCH}) - (5\% \times VF_{DMH}) - (45.95\% \times VF_{DRH}))$
50.20	$TV_H \times (-(5\% \times VF_{DCH}) - (100\% \times VF_{DMH}) - (100\% \times VF_{DRH}))$
50.50	$TV_H \times (-(100\% \times VF_{DCH}) - (100\% \times VF_{DMH}) - (100\% \times VF_{DRH}))$

SCHEDULE 3 - AVAILABILITY PAYMENTS

Calculation of Settlement Value

With respect to each **Response Contract**, a settlement value shall be calculated for each **Settlement Period** in accordance with the following formula:

$$S_{aij} = Round\left(\left(\left(P_{aj} - \left(\left(1 - K_{aij}\right) \times PF_{aj}\right)\right) \times V_{aij} \times 0.5 \times F_{aij}\right), 2\right)$$

Where:

Saij is the settlement value calculated in respect of **Response Unit i** for the relevant **Auction Product a** and **Settlement Period j**;

 P_{aj} is the applicable **Market Clearing Price** in £/MW/h for the relevant **Auction Product a** and **Settlement Period j**;

V_{aij} is the **Contracted Quantity** in MW in respect of **Response Unit** i for the relevant **Auction Product a** and **Settlement Period j**;

Faij is zero (0) if **Response Unit i** has any period or periods of unavailability for **Auction Product a** within **Settlement Period j** at or in excess of (either individually or in aggregate over all such periods) 0.1% of the duration of that **Settlement Period**, and is one (1) otherwise;

K_{aij} is the performance factor in respect of **Response Unit i** for the relevant **Auction Product a** and **Settlement Period j**, and is defined in this Schedule 3 below; and

 PF_{aj} is the settlement adjustment price in £/MW/h applicable to **Auction Product a** and **Settlement Period j**, and is which is calculated as follows:

- The settlement adjustment price is equal to the **Market Clearing Price** if the **Market Clearing Price** is greater than or equal to [x2];
- The settlement adjustment price is equal to -1 (negative one) times the **Market Clearing Price** if the **Market Clearing Price** is less than or equal to [x1];
- The settlement adjustment price is equal to [X] if the **Market Clearing Price** is between [x1] and [x2].

The performance monitoring scheme for each **Auction Product** adjusts the value calculated for a **Settlement Period** by a factor K based on the worst of the performance scores in the **Contracted Service Period** in which the **Settlement Period** falls. Performance scores are described below for each **Auction Product**, calculated using performance bounds to represent valid response delivery. Performance bounds are a pair of time series that enclose possible valid **Auction Product** delivery profiles – this accounts for different lag times and ramp rate between services.

NGESO may at its sole discretion (but shall not be obliged to) ignore a performance score when determining factor K in the calculation of the settlement value for any particular **Contracted Service Period**:-

- (i) where the **Response Unit** in question is **Energy Limited**, and the performance monitoring error in question arose due to inadequate **State of Energy** in circumstances where the **Service Provider** was compliant in all respects with the **State of Energy** management rules in paragraph 6.11; or
- (ii) where that Contracted Service Period falls in a 'grace period' to which NGESO has given its prior agreement in writing (which shall not exceed fourteen (14) consecutive days) to recognise on-boarding by the relevant Service Provider of control systems and other IS interfaces necessary for the delivery and monitoring of the applicable Auction Product.

Metered response is derived from **Operational Data** and **Performance Data** for the relevant **Response Unit** obtained by **NGESO** pursuant to paragraph 15 of these **Response Service Terms**.

DETERMINATION OF K FACTOR

Response Curve

The **General Dynamic Service** response curve is defined as the linear interpolation between 8 pairs of frequency and response % delivery.

Saturation	$f_{S\pm} = f_0 \pm 0.5 \mathrm{Hz}$	$R_{\mathcal{S}\pm}$
Operation	$f_{0\pm} = f_0\pm0.2\mathrm{Hz}$	$R_{0\pm}$
Activation	$f_{A\pm} = f_0 \pm 0.1 \mathrm{Hz}$	$R_{A\pm}$
Delivery/deadband	$f_{D\pm} = f_0 \pm 0.015 \text{ Hz}$	$R_{D\pm}$

 R_S , R_O , R_A and R_D are calculated using the column "General Service" of **Error! Reference source not found.**. The percentage will depend on the total volume contracted and each individual volume for each service. The general delivery curve is then defined in Figure 2 below.

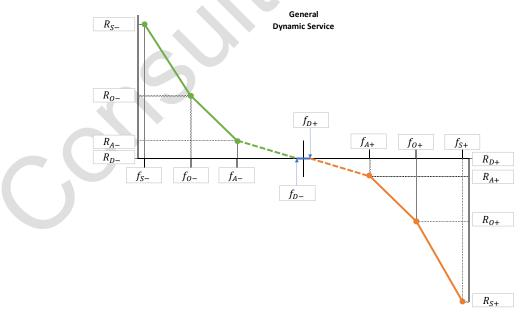


Figure 2: General dynamic service curve.

$$R_{S-} \qquad :f < f_{S-} \\ R_{O-} + \frac{R_{S-} - R_{O-}}{f_{S-} - f_{O-}} \times (f - f_{O-}) \qquad :f_{S-} \leq f < f_{O-} \\ R_{A-} + \frac{R_{O-} - R_{A-}}{f_{O-} - f_{A-}} \times (f - f_{A-}) \qquad :f_{O-} \leq f < f_{A-} \\ \frac{R_{A-}}{f_{A-} - f_{D-}} \times (f - f_{D-}) \qquad :f_{A-} \leq f < f_{D-} \\ 0 \qquad \qquad :f_{D-} \leq f < f_{D+} \\ \frac{R_{A+}}{f_{A+} - f_{D+}} \times (f - f_{D+}) \qquad :f_{D+} \leq f < f_{A+} \\ R_{A+} + \frac{R_{O+} - R_{A+}}{f_{O+} - f_{A+}} \times (f - f_{A+}) \qquad :f_{A+} \leq f < f_{O+} \\ R_{O+} + \frac{R_{S+} - R_{O+}}{f_{S+} - f_{O+}} \times (f - f_{O+}) \qquad :f_{O+} \leq f < f_{S+} \\ R_{S+} \qquad :f_{S+} \leq f \\ \\ \text{uations for LF and HF only response curves}. \\ \label{eq:Robinson}$$

These are the equations for LF and HF only response curves.

$$R_{LF}(f) = \begin{cases} R_{S-} & : f < f_{S-} \\ R_{O-} + \frac{R_{S-} - R_{O-}}{f_{S-} - f_{O-}} \times (f - f_{O-}) & : f_{S-} \le f < f_{O-} \\ R_{A-} + \frac{R_{O-} - R_{A-}}{f_{O-} - f_{A-}} \times (f - f_{A-}) & : f_{O-} \le f < f_{A-} \\ \frac{R_{A-}}{f_{A-} - f_{D-}} \times (f - f_{D-}) & : f_{A-} \le f < f_{D-} \\ 0 & : f_{D-} \le f \end{cases}$$

$$R_{HF}(f) = \begin{cases} 0 & : f < f_{D+} \\ \frac{R_{A+}}{f_{A+} - f_{D+}} \times (f - f_{D+}) & : f_{D+} \le f < f_{A+} \\ R_{A+} + \frac{R_{O+} - R_{A+}}{f_{O+} - f_{A+}} \times (f - f_{A+}) & : f_{A+} \le f < f_{O+} \\ R_{O+} + \frac{R_{S+} - R_{O+}}{f_{S+} - f_{O+}} \times (f - f_{O+}) & : f_{O+} \le f < f_{S+} \\ R_{S+} & : f_{S+} \le f \end{cases}$$

Lags and ramp limits

The parameters for lags and ramp limits will be defined by the fastest service of the Contracted Services.

	Stacked Service Parameters	Units
Max time to full delivery (T_{dMAX})	$\min(T_{dMAX_service1}, T_{dMAX_service2}, T_{dMAX_service3})$	S
Lag upper bound (T_{iMAX})	$\min(T_{iMAX_service1}, T_{iMAX_service2}, T_{iMAX_service3})$	S
Ramp time upper bound (tr_{max})	$\min(tr_{\max_service1}, tr_{\max_service2}, tr_{\max_service3})$	S
Ramp rate (rr_{min})	$\max(rr_{\min service1}, rr_{\min service2}, rr_{\min service3})$	1/s

Performance bounds definition

Frequency bounds

The frequency bounds are used in the definition of the performance bounds. The upper and lower frequency bounds describe the highest and lowest frequencies that can be found within the lag window.

Upper frequency band at time t:

$$F^{upper}(t) = \max_{0 \leq t_{lag} \leq \mathrm{T_{iMAX}} + tol_{iMAX}} f(t - t_{lag})$$

Lower frequency band at time *t*:

$$F^{lower}(t) = \min_{0 \leq t_{lag} \leq \mathrm{T_{iMAX}} + tol_{iMAX}} f(t - t_{lag})$$

Where f(t) is the **Input Frequency** at time t.

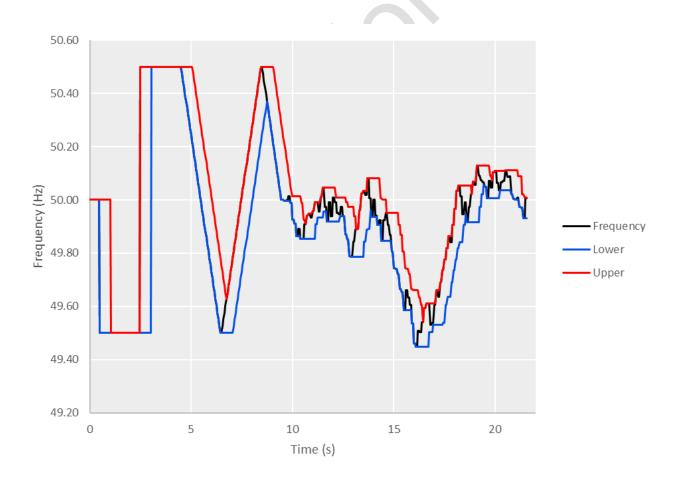


Figure 1: Example of frequency bounds calculation

Ramp limits

Ramp limits are applied to the response curves used in the calculation of the performance bounds. The ramp limits are defined as limits to the rate of change of response.

Upwards ramp limit for function R(t) with ramp limit r:

$$RLU(R(t),r) = \begin{cases} RLU_{prev} + r \times \Delta t & R(t) > RLU_{prev} + r \times \Delta t \\ R(t) & \text{otherwise} \end{cases}$$

Where $RLU_{prev} = RLU(R(t - \Delta t), r)$

Downwards ramp limit for function R(t) with ramp limit r:

$$RLD(R(t),r) = \begin{cases} RLD_{prev} - r \times \Delta t & R(t) < RLD_{prev} - r \times \Delta t \\ R(t) & \text{otherwise} \end{cases}$$

Where $RLD_{prev} = RLD(R(t - \Delta t), r)$.

Performance bounds

The upper bound UB(t) is the response curve applied to the lower lagged frequency, with the ramp limit applied when decreasing.

The lower bound LB(t) is the response curve applied to the upper lagged frequency, with the ramp limit applied when increasing.

After a **Response Unit** begins delivery, after a period of missing data, or after switching from unavailable to available the upper and lower performance bounds will be set to P and -Q respectively for the duration of **Grace period 1** of the corresponding service.

To allow time to change between **Response Contracts**, the performance bounds will be calculated for the duration of **Grace period 2** (of the corresponding **Contracted Service**) after the change using whichever of the **Response Contracts** gives the lower bound, and the higher upper bound. The performance will be assumed to be 100% during such grace period provided that the scaled error is below 25%.

Note that for **Stacked** services, the shortest grace period will apply.

Performance bounds for LF only

$$UB_{LF}(t) = RLD(R_{LF}(F^{lower}(t)), rr_{min}) \times TV_{L}$$

$$LB_{LF}(t) = RLU(R_{LF}(F^{upper}(t)), rr_{min}) \times TV_{L}$$

Performance bounds for HF only

$$UB_{HF}(t) = RLD(R_{HF}(F^{lower}(t)), rr_{min}) \times TV_{H}$$

$$LB_{HF}(t) = RLU(R_{HF}(F^{upper}(t)), rr_{min}) \times TV_{H}$$

Performance bounds for LF and HF

$$UB(t) = ub(t) \times \begin{cases} TV_L & ub(t) \ge 0 \\ TV_H & ub(t) < 0 \end{cases}$$

$$(TV_L & lb(t) > 0$$

$$LB(t) = lb(t) \times \begin{cases} TV_L & lb(t) \ge 0 \\ TV_H & lb(t) < 0 \end{cases}$$

Where:

$$ub(t) = RLD(R_{sym}(F^{lower}(t)), rr_{min})$$
$$lb(t) = RLU(R_{sym}(F^{upper}(t)), rr_{min})$$

Error calculation

The performance monitoring error is zero if the metered response is between the upper and lower performance bounds and is otherwise the difference between the metered response and the closer of the performance bounds.

Error for LF-only

The LF error $e_{m\,LF}$ for one time measurement and metered response R:

$$e_{m_LF} \ = \begin{cases} LB_{LF} - R & R < LB_{LF} \\ 0 & LB_{LF} \le R \le UB_{LF} \\ R - UB_{LF} & R > UB_{LF} \end{cases}$$

Scaled LF error $es_{m LF}$ for one measurement:

$$es_{m_LF} = \frac{e_{m_LF}}{T V_L}$$

LF Settlement Period error:

$$E_{LF} = \max_{m_LF} \left(\text{rolling_minimum } es_{m_LF} \right)$$
over e_{mis} seconds

Note that for **Stacked** services, the shortest rolling window will apply.

Error for HF-only

The HF error $e_{m\,HF}$ for one time measurement and metered response R:

$$e_{m_HF} = \begin{cases} LB_{HF} - R & R < LB_{HF} \\ 0 & LB_{HF} \leq R \leq UB_{HF} \\ R - UB_{HF} & R > UB_{HF} \end{cases}$$

Scaled HF error es_{m_HF} for one measurement:

$$es_{m_HF} = \frac{e_{m_HF}}{T V_H}$$

HF Settlement Period error:

$$E_{HF} = \max_{m_HF} \left(\underset{\text{over } e_{win} \text{ seconds}}{\text{rolling_minimum }} es_{m_HF} \right)$$

Note that for **Stacked** services, the shortest grace period will apply.

Error for Bundled LF and HF

For bundled LF and HF service delivery, performance bounds are calculated using the **Performance bounds for LF and** HF equation resulting in lower bound (LB) and upper bound (UB). To segregate errors into LF and HF errors, the performance bounds are segregated into LF and HF bounds.

For LF errors of bundled service, the UB and LB are calculated as:

$$UB_{LF} = \begin{cases} UB(t) & UB(t) \ge 0 \\ 0 & otherwise \end{cases}$$

$$LB_{LF} = \begin{cases} LB(t) & LB(t) \ge 0 \\ 0 & otherwise \end{cases}$$

The LF error $e_{m,LF}$ for one time measurement and metered response R:

$$e_{m_LF} = \begin{cases} LB_{LF} - R & R < LB_{LF} \\ 0 & LB_{LF} \leq R \leq UB_{LF} \\ R - UB_{LF} & R > UB_{LF} \end{cases}$$

Scaled LF error es_{m_LF} for one measurement:

$$es_{m_LF} = \frac{e_{m_LF}}{T V_L}$$

LF Settlement Period error:

$$E_{LF} = \max_{m, LF} \left(\underset{\text{over } e_{win} \text{ seconds}}{\text{rolling_minimum }} es_{m_LF} \right)$$

Note that for **Stacked** services, the shortest grace period will apply.

For HF errors of bundled service, the UB and LB are calculated as:

$$LB_{HF} = \begin{cases} LB(t) & LB(t) < 0 \\ 0 & otherwise \end{cases}$$

The HF error $e_{m\,HF}$ for one time measurement and metered response R:

$$e_{m_HF} = \begin{cases} LB_{HF} - R & R < LB_{HF} \\ 0 & LB_{HF} \leq R \leq UB_{HF} \\ R - UB_{HF} & R > UB_{HF} \end{cases}$$

Scaled HF error $es_{m\ HF}$ for one measurement:

$$es_{m_HF} = \frac{e_{m_HF}}{T V_H}$$

HF Settlement Period error:

$$E_{HF} = \max_{m_HF} \left(\underset{\text{over } e_{win} \text{ seconds}}{\text{rolling_minimum } es_{m_HF}} \right)$$

Note that for stacked services, the shortest grace period will apply.

K factor calculation

The Settlement Period error is used to derive a k factor for each Settlement Period of the corresponding Auction Product.

Settlement period k factor calculation for LF

For **Settlement Period** *j*, the Settlement period *k* factor for LF is:

$$k_{j_LF} = \begin{cases} 1 & E < A \\ 1 - (E_{LF} - A)/(B - A) & A \le E_{LF} \le B \\ 0 & E > B \end{cases}$$

Note that for Stacked services, the lowest A and B values will apply.

Settlement period k factor calculation for HF

For **Settlement Period** j, the Settlement period k factor for HF is:

$$k_{j_HF} = \begin{cases} 1 & E < A \\ 1 - (E_{HF} - A)/(B - A) & A \le E_{HF} \le B \\ 0 & E > B \end{cases}$$

Note that for **Stacked** services, the lowest A and B values will apply.

K factor for the Contracted Service Period

The K factor for the Contracted Service Period of the corresponding Auction Product is then,

K factor for LF:

$$K_{LF} = \min_{j_LF} k_{j_LF}$$

K factor for HF:

$$K_{HF} = \min_{j_HF} k_{j_HF}$$



Figure 3: Payment adjustment (K factor) curve for DC and DM.

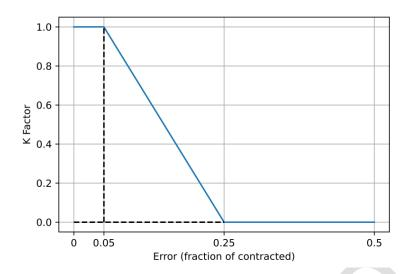


Figure 3: Payment adjustment (K factor) curve for DR.

SCHEDULE 4 - PAYMENT PROVISIONS

Where amounts falling due by or to **NGESO** under these **Response Service Terms** are expressed to be payable in accordance with this Schedule 4, then with respect to all and any such amounts the following provisions shall apply.

- 1. On the eighth (8th) Business Day of each calendar month NGESO shall send to the Service Provider a statement (the "Monthly Statement") which shall include, for each Response Contract, details of the following (to the extent applicable) in respect of the preceding calendar month, together with such other information as may be required to be provided under these Response Service Terms:
 - a. the aggregate number of hours of service provision, together with any **Applicable Balancing Services Volume Data**, with respect to both availability and utilisation (as applicable);
 - b. details of events of default or service failures, and any consequential amounts withheld by or payable to **NGESO** with respect thereof;
 - c. the amounts payable by or to NGESO as a result; and
 - d. in relation to all **Response Contracts**, the total net amount falling due to or from the **Service Provider**.
- 2. If the **Service Provider** disagrees with the content of any **Monthly Statement**, it may notify **NGESO** in writing, with evidence upon which it relies in support of such disagreement, no later than the date falling ten (10) **Business Days** after receipt thereof, but in the absence of any such notification by such date the **Monthly Statement** shall be final and binding on the **Parties** subject only to paragraph 4.
- 3. Where a disagreement is notified by the Service Provider pursuant to paragraph 2, the Parties shall discuss and endeavour to resolve the same in good faith, and any revisions to a Monthly Statement agreed as a result thereof shall be reflected in a revised Monthly Statement, which shall promptly be issued by NGESO. In the absence of agreement, the Monthly Statement shall be binding upon the Parties until such time as otherwise agreed in writing between the Parties or as may otherwise be determined by an Expert following a referral by either Party to an Expert for determination, and which in each case shall be reflected in a revised Monthly Statement which shall promptly be issued by NGESO.
- 4. Where, having regard to any Settlement Run or to the results of any other monitoring by NGESO of service delivery, NGESO or the Service Provider discovers that some or all of any calculations and/or amounts falling due shown in any Monthly Statement are incorrect, then it shall promptly notify the other in writing whereupon NGESO shall, at its discretion, revise the Monthly Statement and re-issue the same to the Balancing Service Provider, and the provisions of paragraphs 2 and 3 shall apply mutatis mutandis to such revised Monthly Statement.
- 5. In the absence of fraud, neither NGESO nor the Balancing Service Provider may invoke the provisions of paragraph 4, with respect to the contents of any Monthly Statement (including any revised Monthly Statement) after the period of twelve (12) months has elapsed following submission of the original Monthly Statement in which the calculations and/or amounts in question were first stated, after which date such calculations and/or amounts shown in the last Monthly Statement (including any revised Monthly Statement) issued by NGESO shall be final and conclusive.
- 6. No later than the eighteenth (18th) **Business Day** of each month, **NGESO** will issue a self-billing invoice (or credit note) in accordance with paragraph 11 reflecting the **Monthly Statement** issued pursuant to paragraph 1 (as may have been revised pursuant to the foregoing provisions), and no

- later than five (5) **Business Days** after such date of issue **NGESO** shall pay to the **Service Provider** (or the **Service Provider** shall pay to **NGESO**, as the case may be) the net amount shown as due from **NGESO** to the **Service Provider** (or from the **Service Provider** to **NGESO**, as the case may be) in that **Monthly Statement** (or revised **Monthly Statement**).
- 7. All payments shall be made in pounds sterling by direct bank transfer or equivalent transfer of immediately available funds to the other **Party's** bank account, details of which shall be as notified by each **Party** to the other from time to time in accordance with these **Response Service Terms**.
- 8. If by virtue of the foregoing provisions, it is determined or agreed that:
 - a. the **Service Provider** was entitled to a further payment from **NGESO**, then the **Service Provider** shall be entitled to interest at the **Base Rate** on the amount of such further payment from the due date until the date of actual payment; or
 - b. the **Service Provider** was not entitled to any payment it has received, then **NGESO** shall be entitled to interest at the **Base Rate** on such amount from the date of payment by **NGESO** until the date of repayment by the **Service Provider** (or, as the case may be, until the date when **NGESO** makes a payment to the **Service Provider** pursuant to paragraph 6 against which such amount is offset).
- 9. All amounts specified falling due and payable pursuant to these Response Service Terms shall be exclusive of any Value Added Tax or other similar tax and NGESO (or the Service Provider where amounts are due to NGESO) shall the Value Added Tax at the rate for the time being and from time to time properly chargeable in respect of the making available and/or provision of the applicable Auction Product under these Response Service Terms.
- 10. Sums payable by one Party to the other pursuant this Schedule 4 whether by way of charges, interest or otherwise, shall (except to the extent permitted by these Response Service Terms or otherwise required by Law) be paid in full, free and clear of and without deduction, set-off or deferment in respect of any disputes or claims whatsoever provided that either Party shall be entitled to set off any payment due and payable by the other Party under this Schedule 4 against any payment it makes to that Party under this Schedule 4.
- 11. For so long as the Service Provider is a Registered Response Participant, the Service Provider agrees that NGESO shall maintain a self-billing system whereby each Monthly Statement shall constitute a self-billing invoice for VAT purposes. Accordingly, NGESO and the Balancing Service Provider shall enter into a self-billing agreement in accordance with VAT legislation and published guidance from HM Revenue and Customs from time to time, and agree to comply with all relevant requirements in relation to self-billing, and for such purpose the Service Provider hereby warrants and undertakes to NGESO that:-
 - a. it is registered for VAT and will inform NGESO forthwith if its ceases to be so registered or changes its VAT registration number;
 - b. it will account to HM Revenue and Customs for the **VAT** paid by **NGESO** pursuant to paragraph 9; and
 - c. it will not issue its own VAT invoices for provision of the applicable Auction Product.
- 12. The provisions of this Schedule 4 shall survive the termination of any Response Contract.



SCHEDULE 5 - TESTING

All assets seeking to pre-qualify as **Eligible Assets** for the **Response Services** will be required to pass testing prior to pre-qualification. For all **Auction Products**, testing will be the responsibility of the **Registered Response Participant** and subject as provided below should be undertaken/verified by an **Independent Technical Expert (ITE)**. Testing is required at 20Hz or 2Hz depending on the service being tested. Please note that a single duration test can be used for all **Response Services** (i.e., DC, DM and DR) provided the duration test is for the longest duration required by any service, e.g. the duration test of 60 minutes for DR can be used for DM and DC.

NGESO will require an **ITE** approval report as part of any submission of an **Eligible Asset** for prequalification. The report shall be deemed accepted by **NGESO** once submitted. However, should any queries be raised the **Eligible Asset** shall not be capable of being allocated to a **Response Unit** for participation in the daily auctions until any queries have been satisfied.

Testing shall also be required before the **Maximum Registered Product Capacity** of an existing **Eligible Asset** can be increased.

All example graphs in this Schedule 3 are for illustrative purposes only.

Part 1 - Dynamic Containment Test Requirements

The **Dynamic Containment** tests assess the capability of the **Registered Response Participant** to deliver dynamic response in accordance with a **Response Contract**.

Service description

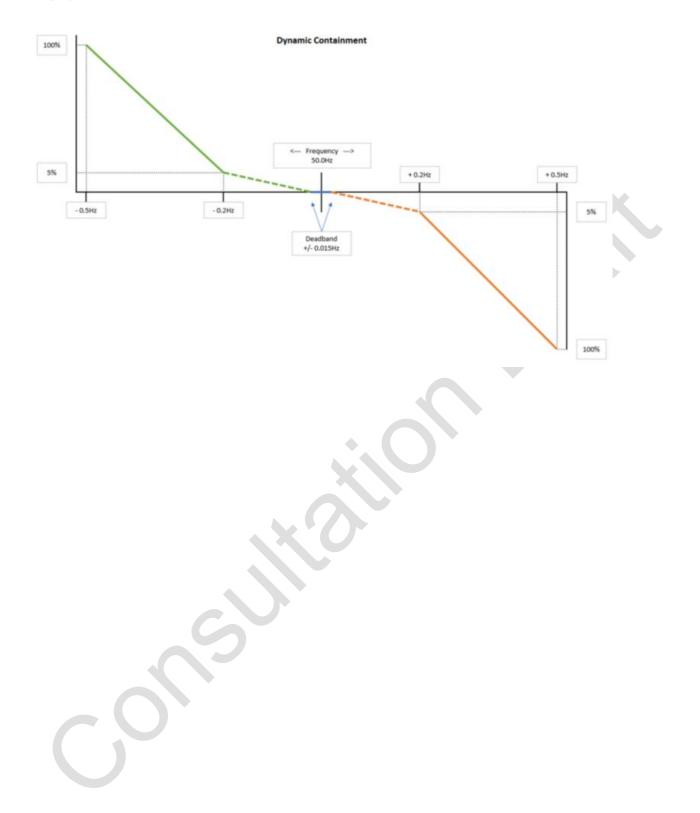
Dynamic Containment is a fast-acting frequency response service to contain frequency within the statutory range of +/-0.5Hz in the event of a sudden demand or generation loss. The service delivers very quickly and proportionally to frequency deviation.

Table 4- Dynamic Containment Service Specification

Service specification	Details
Deadband delivery	0% (+/- 0.015Hz)
Small linear delivery	Between 0.015Hz and 0.2Hz (maximum of 5% at 0.2Hz)
Knee point activation	+/- 0.2Hz is 5%
Full delivery	+/- 0.5Hz is 100%
Linear delivery knee point	0.2Hz
Full activation	0.5Hz
Full delivery	1s

For more details see: https://www.nationalgrideso.com/industry-information/balancing-services/frequency-response-services/dynamic-containment

Figure 4 – Dynamic Containment Delivery Requirements



Dynamic Containment Test Requirements

The **Dynamic Containment** tests assess the capability of the **Plant** and **Apparatus** to deliver dynamic response in accordance with the balancing service contract.

Tests 1, 2 and 3 assess response against injected frequency profiles. Test 4 assesses response whilst connected to live system frequency. The frequency profile can be injected either at site or remotely. The minimum sample rate for all tests is 20Hz. See Appendix A for information on test signals.

Test 1 - Step Test

The purpose of Test 1 is to assess the ability of the **Plant** and **Apparatus** to deliver the required response at discreet frequency deviations.

The frequency injections to be used are shown in Figure 2 and Table 2 below.

Table 12 - Test 1 Frequency Injection Profile corresponding with times

Test	Parameter		Values					
	Time /s	0	30	30	210	210	240	
1.1	Frequency /Hz	50	50	50.01	50.01	50	50	
1.2	Frequency /Hz	50	50	49.99	49.99	50	50	
1.3	Frequency /Hz	50	50	50.02	50.02	50	50	
1.4	Frequency /Hz	50	50	49.98	49.98	50	50	
1.5	Frequency /Hz	50	50	50.1	50.1	50	50	
1.6	Frequency /Hz	50	50	49.9	49.9	50	50	
1.7	Frequency /Hz	50	50	50.2	50.2	50	50	
1.8	Frequency /Hz	50	50	49.8	49.8	50	50	

- Each step is sustained for 180 seconds to verify the response.
- The frequency will then be returned to 50Hz for a minimum of 30 seconds, or until the output is stable, before the next injection is applied.
- The minimum sample rate for Test 1 is 20Hz.

Pass Criteria for Test 1

- For Tests 1.1 and 1.2, the **Plant** and **Apparatus** should not provide any response within the deadband. Where there are any non-zero values here these need to be explained by the ITE in the test report using the comments field.
- For tests 1.3 and 1.4 all that is required is a noticeable change in power in the correct direction.
- For Tests 1.5 to 1.12 the active power response within each 3 minute timescale should fall within tolerances shown in
- Table 6 and shown graphically in Figure 3. (Performance monitoring criteria used to calculate tolerance bands)

- A response following a change of frequency should occur before 0.55 seconds.
- Delivery of active power due to a change in frequency should be achieved in the required timescale.
- The Unit should monotonically progress to its required response.

Figure 5 - Test 1

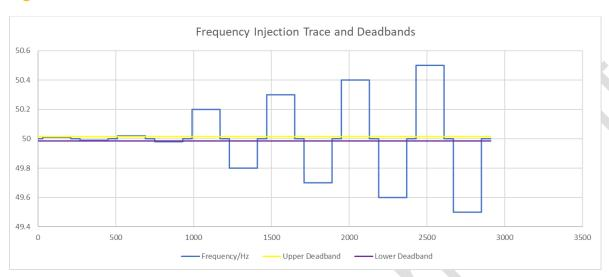


Table 5 - Test 1 Frequency Injection Profile corresponding with times

Test	Parameter	eter Values					
	Time /s	0	30	30	210	210	240
1.1	Frequency /Hz	50	50	50.01	50.01	50	50
1.2	Frequency /Hz	50	50	49.99	49.99	50	50
1.3	Frequency /Hz	50	50	50.02	50.02	50	50
1.4	Frequency /Hz	50	50	49.98	49.98	50	50
1.5	Frequency /Hz	50	50	50.2	50.2	50	50
1.6	Frequency /Hz	50	50	49.8	49.8	50	50
1.7	Frequency /Hz	50	50	50.3	50.3	50	50
1.8	Frequency /Hz	50	50	49.7	49.7	50	50
1.9	Frequency /Hz	50	50	50.4	50.4	50	50
1.10	Frequency /Hz	50	50	49.6	49.6	50	50
1.11	Frequency /Hz	50	50	50.5	50.5	50	50
1.12	Frequency /Hz	50	50	49.5	49.5	50	50

Table 6 - Test 1 Frequency Injection and expected response value.

For values with an asterisk(*) a noticeable change in power in the correct direction is all that is required.

Test Number	Frequency Step	Expected Response	Allowable Power Tolerance (% of Maximum Contracted)
1.1	50.01	0%	n/a
1.2	49.99	0%	n/a
1.3	50.02	0.135%	*
1.4	49.98	0.135%	*
1.5	50.2	5%	+/- 3%.
1.6	49.8	5%	+/- 3%.
1.7	50.3	37%	+/- 3%.
1.8	49.7	37%	+/- 3%.
1.9	50.4	68%	+/- 3%.
1.10	49.6	68%	+/- 3%.
1.11	50.5	100%	+/- 3%.
1.12	49.5	100%	+/- 3%.

For values with an asterisk (*) a noticeable change in power in the correct direction is all that is required.

Figure 6 Graphical representation of tolerance bands for the expected response at different frequencies – sample data



Test 2 – Frequency Sweep Test

Test 2 assesses the performance of the **Plant** and **Apparatus** against a varying frequency over the entire performance envelope.

• The frequency injections to be used are shown in



- Figure 17 and Figure 18 and Table 14 below.
- The minimum sample rate for Tests 2.1 and 2.2 is 20Hz.

Pass Criteria for Tests 2.1 and 2.2

• For Test 2.1 and 2.2, active power response is within the tolerances in Figure 19/Figure 20 and Table 15. (Performance monitoring criteria used to calculate tolerance bands)

Figure 7 - Test 2.1

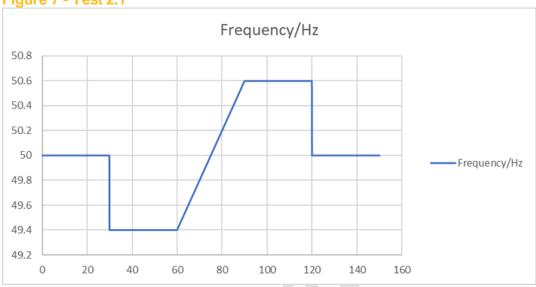


Figure 8 - Test 2.2

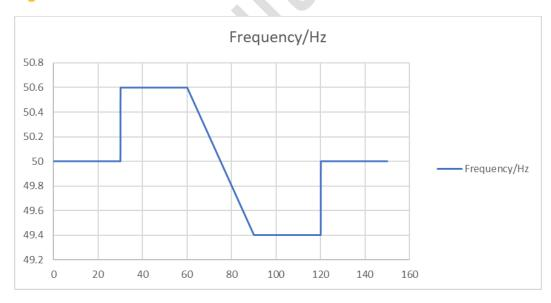


Table 7 - Test 2 Frequency Injection Profiles

Time /s	Injected Frequency /Hz		
	Test 2.1	Test 2.2	

0	50	50
30	50	50
30	49.4	50.6
30	49.4	30.0
60	49.4	50.6
65	49.6	50.4
70	49.8	50.2
70	40.0	00.2
75	50	50
80	50.2	49.8
85	50.4	49.6
	<i>33.1</i>	
90	50.6	49.4
400	50.0	40.4
120	50.6	49.4
120	50	50
150	50	50

Figure 9 - Test 2.1 Tolerance



Figure 10 - Test 2.2 Tolerance

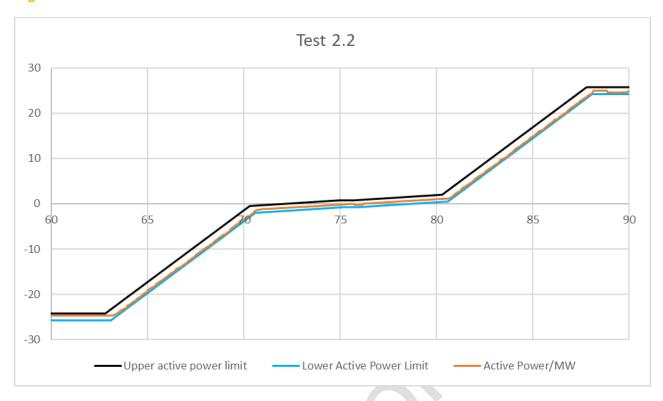


Table 8 - Test 2.1 and 2.2 Sweep Test tolerances (Without time delay to reach required delivery included)

	Test 2.1 a	nd Test 2.2
Frequency (Hz)	Expected Percentage Active Power Response(%)	Tolerance (% of Maximum Contracted)
50.6	100	+/-3%
50.5	100	+/- 3%.
50.4	68.3	+/- 3%.
50.3	36.7	+/- 3%.
50.2	5	+/- 3%.
50.1	2.3	+/- 3%.
50	0	0%
49.9	2.3	+/- 3%.
49.8	5	+/- 3%.
49.7	36.7	+/- 3%.
49.6	68	+/- 3%.

49.5	100	+/- 3%.
49.4	100	+/- 3%.

Test 3 Duration Test

Test 3 assesses the ability of the **Plant** and **Apparatus** to sustain full response for 15 minutes.

- Operation will be tested at ±100% of capability to ensure the system is compliant.
- This is carried out by a frequency step of ±0.6Hz onto the system for 15 minutes.
- The frequency injection profiles are shown in Figure 21 and Figure 22 and Table 16 and Table 17 below

Pass criteria for test 3:

- The standard deviation of load error at steady state over a 900 second period must not exceed 2.5% of the maximum contracted active power.
- Sustain response for 15 minutes.



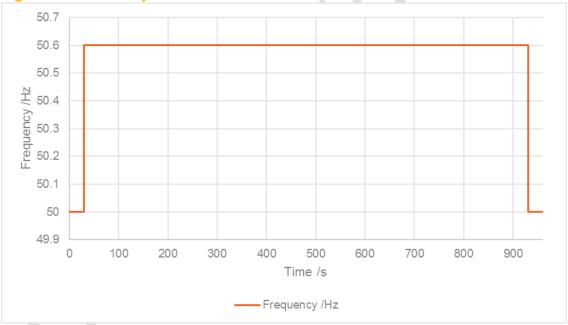


Figure 12 Test 3.2 Injection Profile

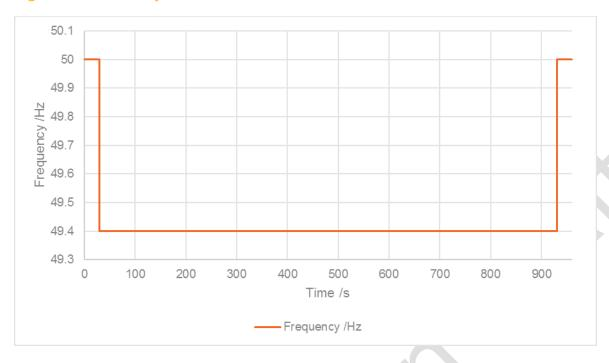


Table 9: Test 3.1 Frequency Injection Table Corresponding with times

	Test 3.1 Frequency injection table					
Time /s	0	30	30	930	930	960
Frequency/Hz	50	50	50.6	50.6	50	50

Table 10: Test 3.2 Frequency Injection Table Corresponding with times

	Test 3.2 Frequency injection table						
Time /s	0	30	30	930	930	960	
Frequency/Hz	50	50	49.4	49.4	50	50	

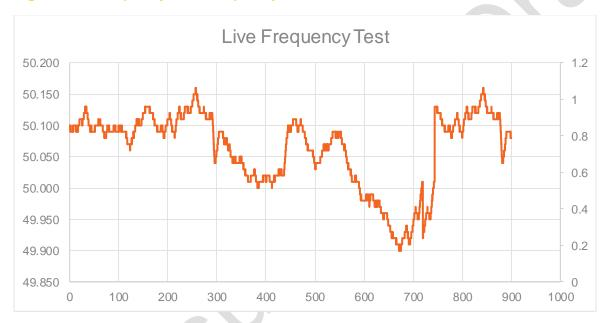
Test 4 – Live System Frequency Response Test

Test 4 assesses the response of the **Plant** and **Apparatus** to system frequency in a live environment. The minimum sample rate for this test is 20Hz and duration is 15 minutes where system frequency and active power response will be recorded. As part of test 4, the **Registered Response Participant** is required to provide evidence that the protection settings are in line with the Grid Code (+/- of 5% of 50Hz).

Pass Criteria for Test 4

- Provide an active power response consistent with the contracted performance within timescales.
- Provide evidence protection setting comply with Grid Code.

Figure 13 - Sample System Frequency



Appendix A – Test Signals

The limits of error and minimum sample rates for testing are shown below in Table 11. All success criteria are subject to the stated limit of error/accuracy threshold.

Table 11 - Limits of error and minimum sample rates for Dynamic Service Testing

	Limit of error/ Accuracy threshold	Minimum Sample rate Test 1	Minimum Sample rate Tests 2 and 3
Injection Frequency (Hz)	±0.01 Hz	20Hz	20Hz
Active Power (MW)	Please see pass criteria	20Hz	20Hz
	Limit of error/	Minimum Sample	
	Accuracy threshold	rate	
		Test 4	
Measured System Frequency (Hz)	±0.001 Hz	20Hz	
Active Power (MW)	Please see pass criteria	20Hz	

Simulations / simulated tests are not permitted. Each test submitted must record real time data from the plant and sites under test: The test data submitted must come from the specific site to be contracted; substituted data will not be accepted. Test results must not be changed before submission for analysis.

Test Signals

In ALL cases, the data should record ALL required signals for at least 30 seconds BEFORE the application of the frequency injection signal and for at least 30 seconds AFTER the completion of the test.

For ALL services, the data for the following signals will need to be provided

- a) Time
- b) Active Power
- c) System Frequency or Injected frequency as appropriate
- d) Any other relevant signals that may affect the success criteria such as Relay Logic for nondynamic.

Appendix B - Dynamic Containment Test Data Format

Figure 14 - Sample Dynamic Containment Test Data Format

Provider	Company Name	
Date	xx-xx-xxxx	
Test	1	
Service	Dynamic Containment	
Location	AA	
Site	AA	
Time (s)	Injected Frequency (Hz)	Measured Power (MW)
0	50.00	0.000
0.05	50.00	0.000
0.1	50.00	0.000
0.15	50.00	0.000
0.2	50.00	0.000
0.25	50.50	5.000
0.3	50.50	5.000
0.35	50.50	5.000
0.4	50.50	5.000
0.45	50.50	5.000
0.5	50.50	5.000
0.55	50.50	5.000
0.6	50.00	0.000
0.65	50.00	0.000
0.7	50.00	0.000
0.75	50.00	0.000
0.8	50.00	0.000

- Frequency Injection should be to 2 decimal places
- Measured Power should be to 3 decimal places
- Measured frequency for test 4 should be to 3 decimal places

Further columns can be added to include data for several sites if required.

For Test 4 replace 'Injected Frequency' with 'Measured Frequency'.

Appendix C – Dynamic Containment Test Assessment

Excel Analysis Tool published with User Guide.

See Test certificate template in Appendix D for further guidance.

Appendix D – Dynamic Containment Test Certificate Template

Please use this Test Certificate format and submit to NGESO, along with the test data and CV of the ITE employed by the prospective response provider.

0(()	ovider Company Details
Contracted company name	
Primary contact name	
Contact number/s	
Email address	
Contract Details	
Contract ID	
Service type	* .
Asset type, e.g. diesel generator, batter	ry etc
Unit make up, e.g. single or aggregated	d Describe here what is included in this test e.g. Single asset, group of assets, asset/s being
Aggregation methodology (if appropria	
Unit location / ID	
Do any assets associated with this report condition in their DNO connection agree whereby they are signed up to an Activimanagement (ANM) Scheme / Flexibili Connection?	eement ve Network
If yes, please ensure contracted party stheir ESO account manager.	speaks to
Contract signed date	
Service start date	
Test date	
Dynamic Service Details (example here is for a 5MW Unit)
Deadband	±0.015Hz

Test Results

Further relevant test description/commentary here

Test	Pass Criteria	Pass/Fail	Comment
1.1, 1.2	No delivery within deadband.		
	Where there are any non- zero values here these need to be explained by the ITE in the test report using the comments field.		
1.3,1.4	For Test 1.3 and 1.4 a noticeable change in active power in the correct direction is all that is required.		
1.5-	Active power response	Pass	Note result here
1.12	within each 3 minute timescale remains within tolerances.		(See Figure)
1.5- 1.12	A response following a change of frequency should occur before 0.55 seconds.		
1.5- 1.12	Delivery of active power due to a change in frequency is achieved in the required timescale	Pass	
1.5-1.12	The Unit should monotonically progress to its required response	Pass	
2.1	Active power response is	Pass	Show in figure below with tolerance
2.2	within the allowed tolerances.		bands overlaid.
3	Response is sustained for 15 minutes	Pass	Refer to figures

Test	Pass Criteria	Pass/Fail	Comment
3	The standard deviation of load error at steady state over a 900 second period must not exceed 2.5% of the maximum contracted active power.	Pass	Standard deviation is assessed from 1 second until 900 seconds after the frequency step.
4	Provide an active power response consistent with the contracted performance timescales.		Figure should show the active power following frequency as expected.

Overall Test Result

Test Result Graphs

Plot frequency injection and active power response vs time for each test.

Figure 1 – Test 1 Active Power Response



Figure 2 – Test 1.1

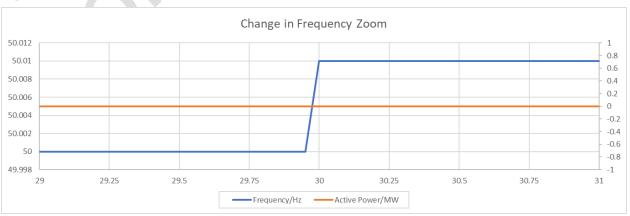


Figure 3 – Test 1.3

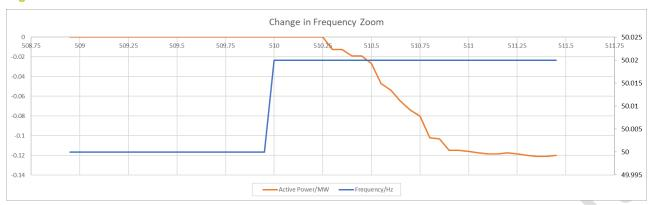


Figure 4 - Test 1.5

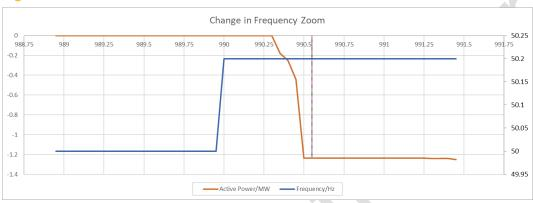


Figure 5 – Test 1.11

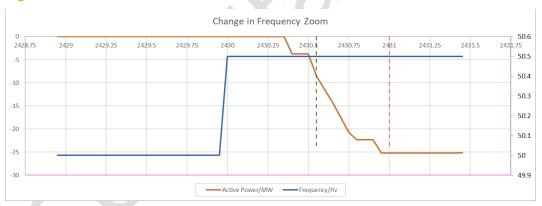


Figure 6 – Test 2.1

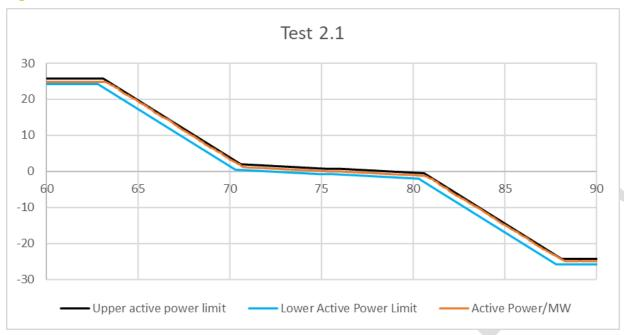


Figure 7 – Test 2.2



Figure 8 – Test 3.1

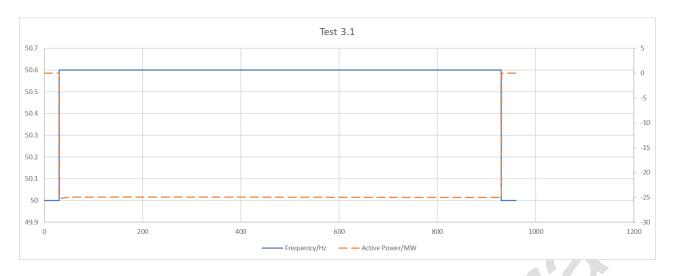


Figure 9 – Test 3.2

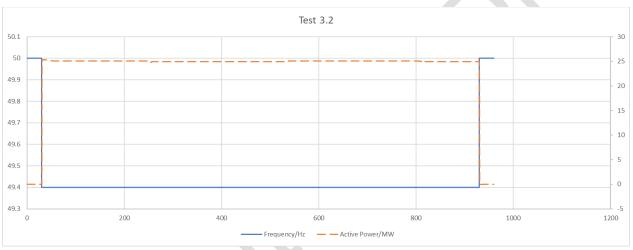
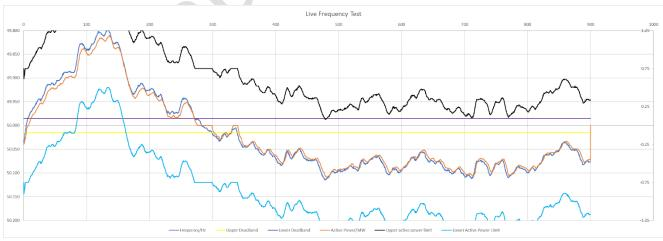


Figure 10 – Test 4



Independent Technical Expert (ITE) Details

Company name

Primary contact name

Contact number /s

Email address

I / We confirm that I / We the following:

- (a) I/We am a/are Independent Technical Expert(s) (as defined in NGESO's Response Procurement Documentation;
- (b) I/We have carried out an assessment of the [asset] described above in accordance with the Testing Rules contained in that documentation;
- (c) the above details are, to my/our best knowledge and belief, true, accurate, complete and not misleading; and
- (d) the CV attached of my/our experience is to my/our best knowledge and belief, true, accurate, complete and not misleading.

Si	g	n	е	d	:

Date:

Part 2 - Dynamic Moderation Test Requirements

The **Dynamic Moderation** tests assess the capability of the **Registered Response Participant** to deliver dynamicresponse in accordance with a **Response Contract**.

Tests 1, 2 and 3 assess response against injected frequency profiles. Test 4 assesses response whilst connected to live **System Frequency**. The frequency profile can be injected either at site or remotely. The minimum sample rate for all tests is 20Hz. See Appendix A for information on test signals.

Aggregation/Test Approach

These tests are designed to meet the **NGESO** requirement for service validation as well as being equally suitable for all types of **Plant and Apparatus** (both single-site or multi-site) and technology types (generation, storage, demand or a combination of same). The tests also consider how **Registered Response Participants** add to and evolve their aggregated portfolios over time can have additional assets validated.

The dynamic tests can assess the capability of

- A single asset
- A group of assets
- · Asset/s to be added to an existing aggregated facility

Test 1 – Step Test

The purpose of Test 1 is to assess the ability of the **Plant** and **Apparatus** to deliver the required response at discreet frequency deviations.

The frequency injections to be used are shown in Figure 15 and below.

- Each step is sustained for 180 seconds to verify the response.
- The frequency will then be returned to 50Hz for a minimum of 30 seconds, or until the output is stable, before the next injection is applied.

• The minimum sample rate for Test 1 is 20Hz.

Pass Criteria for Test 1

- For Tests 1.1 and 1.2, the Plant and Apparatus should not provide any response within the deadband.
 Where there are any non-zero values here these need to be explained by the ITE in the test report using the comments field.
- For tests 1.3 and 1.4 all that is required is a noticeable change in power in the correct direction.
- For Tests 1.5 to 1.8 the active power response within each 3 minute timescale should fall within tolerances shown in **Table 3** and shown graphically in **Figure 3**.
- (Performance monitoring criteria used to calculate tolerance bands)
- A response following a change of frequency should occur before 0.5 second.
- Delivery of active power due to a change in frequency should be achieved in the required timescale.
- The **Plant** and **Apparatus** should monotonically progress to its required response.

Figure 15 - Test 1

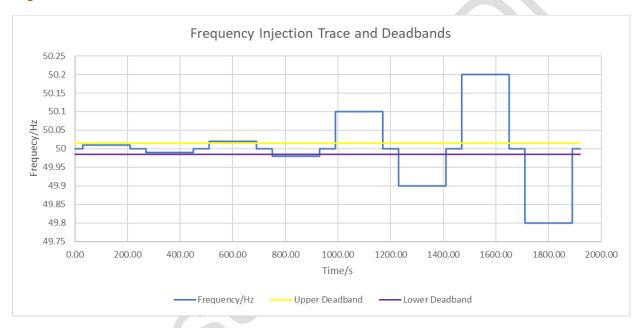


Table 12 - Test 1 Frequency Injection Profile corresponding with times

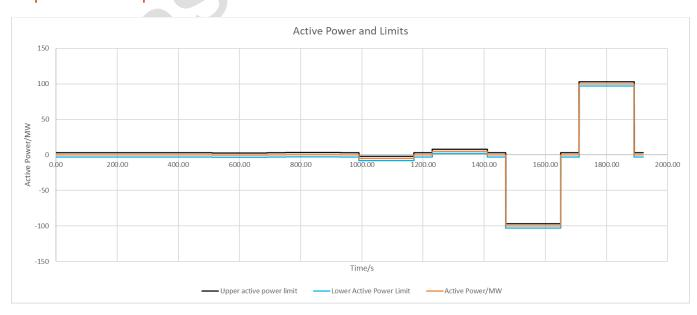
Test	Parameter	Values					
	Time /s	0	30	30	210	210	240
1.1	Frequency /Hz	50	50	50.01	50.01	50	50
1.2	Frequency /Hz	50	50	49.99	49.99	50	50
1.3	Frequency /Hz	50	50	50.02	50.02	50	50
1.4	Frequency /Hz	50	50	49.98	49.98	50	50
1.5	Frequency /Hz	50	50	50.1	50.1	50	50
1.6	Frequency /Hz	50	50	49.9	49.9	50	50
1.7	Frequency /Hz	50	50	50.2	50.2	50	50
1.8	Frequency /Hz	50	50	49.8	49.8	50	50

Table 13 - Test 1 Frequency Injection and expected response value.

Test Number	Frequency Step	Expected Response	Allowable Power Tolerance (% of Maximum Contracted)
1.1	50.01	0%	n/a
1.2	49.99	0%	n/a
1.3	50.02	0.135%	*
1.4	49.98	0.135%	*
1.5	50.1	5%	± 3%
1.6	49.9	5%	± 3%
1.7	50.2	100%	± 3%
1.8	49.8	100%	± 3%

For values with an asterisk (*) a noticeable change in power in the correct direction is all that is required.

Figure 16 - Graphical representation of tolerance bands for the expected response at different frequencies – sample data



Test 2 – Frequency Sweep Test

Test 2 assesses the performance of the **Plant** and **Apparatus** against a varying frequency over the entire performance envelope.

• The frequency injections to be used are shown in



- Figure 17 and Figure 18 and Table 14 below.
- The minimum sample rate for Tests 2.1 and 2.2 is 20Hz.

Pass Criteria for Tests 2.1 and 2.2

• For Test 2.1 and 2.2, active power response is within the tolerances in **Figure 19/Figure 20** and Table 15. (Performance monitoring criteria used to calculate tolerance bands)



Figure 17 - Test 2.1



Figure 18 - Test 2.2

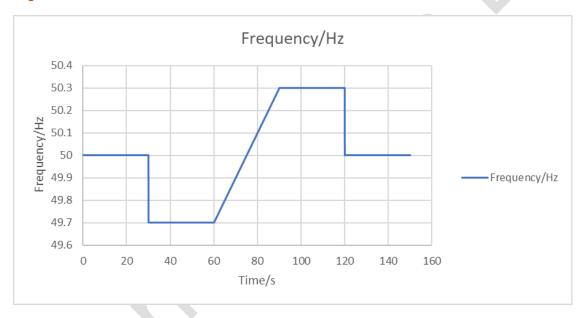


Table 14 - Test 2 Frequency Injection Profiles

	Injected Frequency /Hz		
Time /s	Test 2.1	Test 2.2	
0	50	50	
30	50	50	
30	49.7	50.3	
60	49.7	50.3	
75	50	50	
90	50.3	49.7	
120	50.3	49.7	
120	50	50	
150	50	50	

Figure 19 - Test 2.1 Tolerance

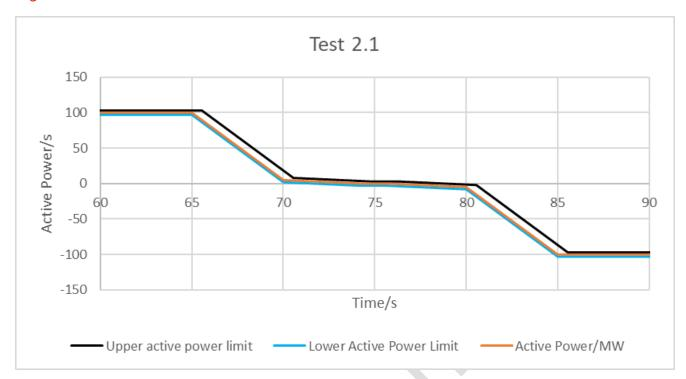


Figure 20 - Test 2.2 Tolerance

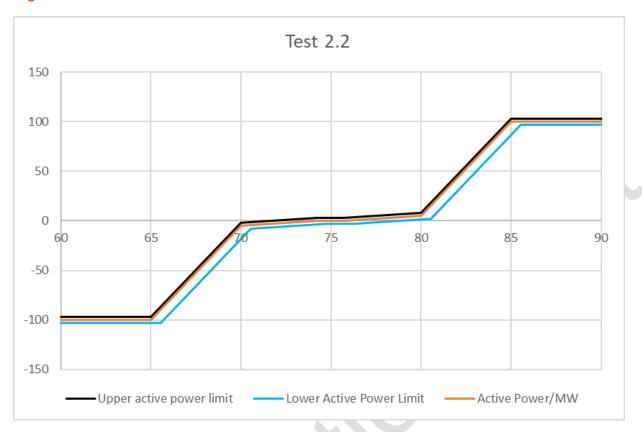


Table 15 - Test 2.1 and 2.2 Sweep Test tolerances (Without time delay to reach required delivery included)

	Test 2.1 a	nd Test 2.2
Frequency (Hz)	Expected Percentage Active Power Response (%)	Tolerance (% of Maximum Contracted)
50.3	100	±3%
50.2	100	± 3%
50.1	5	± 3%
50.0	0	0%
49.9	5	± 3%
49.8	100	± 3%
49.7	100	± 3%

Test 3 Duration Test

Test 3 assesses the ability of the Plant and Apparatus to sustain full response for 30 minutes.

- Operation will be tested at ±100% of capability to ensure the system is compliant.
- This is carried out by a frequency step of ±0.3Hz onto the system for 30 minutes.

The frequency injection profiles are shown in Figure 21 and Figure 22 and Table 16 and Table 17 below

Please note that **Registered Response Participants** can reuse existing duration tests for an asset, providing that they are for the same duration or longer and have the same MW value.

Pass criteria for test 3:

- The standard deviation of load error at steady state over a 30-minute period must not exceed 2.5% of the maximum contracted active power.
- Sustain response for 30 minutes.

Figure 21 Test 3.1 Injection Profile

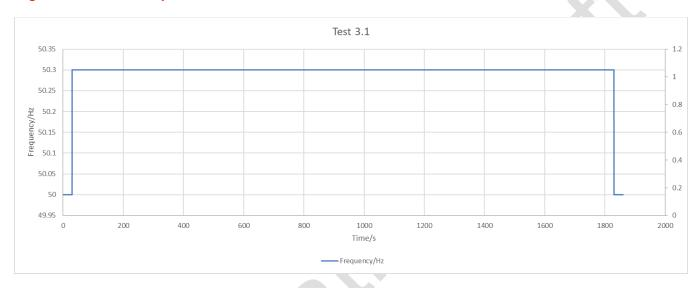


Figure 22 Test 3.2 Injection Profile

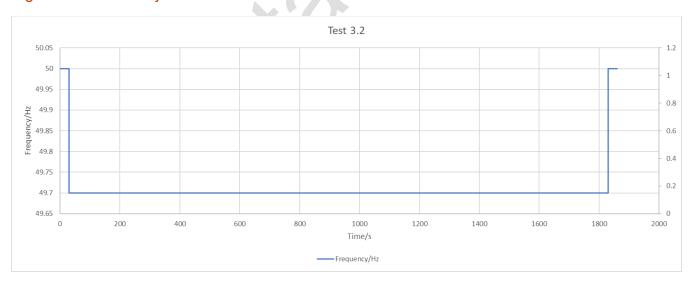


Table 16: Test 3.1 Frequency Injection Table Corresponding with times

	Test 3.1 Frequency injection table					
Time /s	0	30	30	1830	1830	1860
Frequency /Hz	50	50	50.3	50.3	50	50

Table 17: Test 3.2 Frequency Injection Table Corresponding with times

	Test 3.2 Frequency injection table					
Time /s	0	30	30	1830	1830	1860
Frequency /Hz	50	50	49.7	49.7	50	50

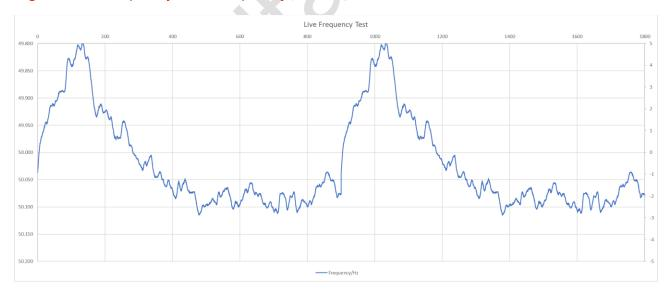
Test 4 – Live System Frequency Response Test

Test 4 assesses the response of the **Plant** and **Apparatus** to system frequency in a live environment. The minimum sample rate for this test is 20Hz and duration is 30 minutes where system frequency and active power response will be recorded. As part of test 4, **Registered Response Participants** are required to provide evidence that the protection settings are in line with the **Grid Code** (± of 5% of 50Hz).

Pass Criteria for Test 4

- Provide an active power response consistent with the contracted performance within timescales.
- Provide evidence protection setting comply with Grid Code.

Figure 23 - Sample System Frequency





Appendix A – Test Signals

The limits of error and minimum sample rates for testing are shown below in Table 11. All success criteria are subject to the stated limit of error/accuracy threshold.

Table 18 - Limits of error and minimum sample rates for Dynamic Moderation Testing

	Limit of error/ Accuracy threshold	Minimum Sample rate Test 1	Minimum Sample rate Tests 2 and 3
Injection Frequency (Hz)	±0.01 Hz	20Hz	20Hz
Active Power (MW)	Please see pass criteria	20Hz	20Hz
	Limit of error/	Minimum Sample	
	Accuracy threshold	rate Test 4	
		Test 4	
Measured System Frequency (Hz)	±0.001 Hz	20Hz	
Active Power (MW)	Please see pass criteria	20Hz	

Simulations / simulated tests are not permitted. Each test submitted must record real time data from the plant and sites under test: The test data submitted must come from the specific site to be contracted; substituted data will not be accepted. Test results must not be changed before submission for analysis.

Test Signals

In ALL cases, the data should record ALL required signals for at least 30 seconds BEFORE the application of the frequency injection signal and for at least 30 seconds AFTER the completion of the test.

For ALL services, the data for the following signals will need to be provided

- e) Time
- f) Active Power
- g) System Frequency or Injected frequency as appropriate
- h) Any other relevant signals that may affect the success criteria such as Relay Logic for nondynamic.



Appendix B - Dynamic Moderation Test Data Format

Figure 24 - Sample Dynamic Moderation Test Data Format

Provider	Company Name	
Date	xx-xx-xxxx	
Test	1	
Service	Dymanic Moderation	
Location	AA	
Site	AA	
Time/s	Injected Frequency/s	Measred Power/MW
0	50.00	0.00
0.05	50.00	0.00
0.1	50.00	0.00
0.15	50.00	0.00
0.2	50.00	0.00
0.25	50.30	5.00
0.3	50.30	5.00
0.35	50.30	5.00
0.4	50.30	5.00
0.45	50.30	5.00
0.5	50.30	5.00
0.55	50.30	5.00
0.6	50.00	0.00
0.65	50.00	0.00
0.7	50.00	0.00
0.75	50.00	0.00
0.8	50.00	0.00

- Frequency Injection should be to 2 decimal places
- Measured Power should be to 3 decimal places
- Measured frequency for test 4 should be to 3 decimal places

Further columns can be added to include data for several sites if required.

For Test 4 replace 'Injected Frequency' with 'Measured Frequency'.



Appendix C – Dynamic Moderation Test Assessment

Excel Analysis Tool published with User Guide.

See Test certificate template in Appendix D for further guidance.

Appendix D – Dynamic Moderation Test Certificate Template

Please use this Test Certificate format and submit to NGESO, along with the test data and CV of the ITE employed by the prospective response provider.

Contracted company name	
Primary contact name	
Contact number/s	
Email address	
Contract Details	
Contract ID	
Service type	* .
Asset type, e.g. battery	
Unit make up, e.g. single or aggregated	Describe here what is included in this test e.g. Single asset, group of assets, asset/s being
Aggregation methodology (if appropriate)	assessed within an existing Unit.
Unit location / ID	
Do any assets associated with this report has condition in their DNO connection agreed whereby they are signed up to an Active Network management (ANM) Scheme / Flexibility Connection?	
If yes, please ensure contracted party speato their ESO account manager.	aks
Contract signed date	
Service start date	
Test date	
Dynamic Service Details (examp	ole here is for a 5MW Unit)
Deadband	±0.015Hz
Response / MW	5

Test Results

Further relevant test description/commentary here

Test	Pass Criteria	Pass/Fail	Comment
1.1, 1.2	No delivery within deadband.		
	Where there are any non- zero values here these need to be explained by the ITE in the test report using the comments field.		
1.3,1.4	For Test 1.3 and 1.4 a noticeable change in active power in the correct direction is all that is required.		
1.5-1.8	Active power response	Pass	Note result here
	within each 3 minute timescale remains within tolerances.		(See Figure)
1.5-1.8	A response following a change of frequency should occur within 0.5 second.	X,O	
1.5-1.8	Delivery of active power due to a change in frequency is achieved in the required timescale	Pass	
1.5-1.8	The Unit should monotonically progress to its required response	Pass	
2.1	Active power response is	Pass	Show in figure below with tolerance
2.2	within the allowed tolerances.		bands overlaid.
3	Response is sustained for 30 minutes	Pass	Refer to figures

Test	Pass Criteria	Pass/Fail	Comment
3	The standard deviation of load error at steady state over a 1800 second period must not exceed 2.5% of the maximum contracted active power.	Pass	Standard deviation is assessed from 1 second until 1800 seconds after the frequency step.
4	Provide an active power response consistent with the contracted performance timescales.		Figure should show the active power following frequency as expected.

Test Result Graphs

Plot frequency injection and active power response vs time for each test.

Figure 1 – Test 1 Active Power Response

Overall Test Result

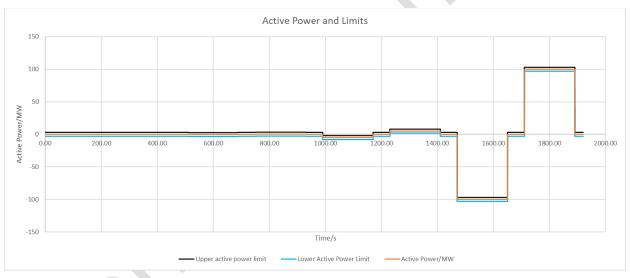


Figure 2 - Test 1.1

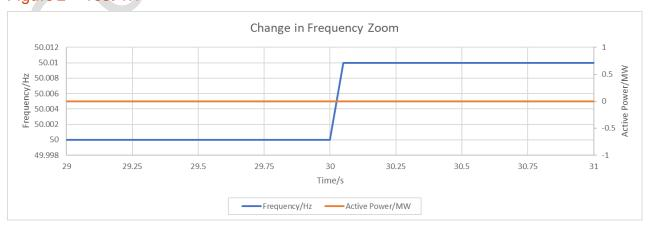


Figure 3 - Test 1.3

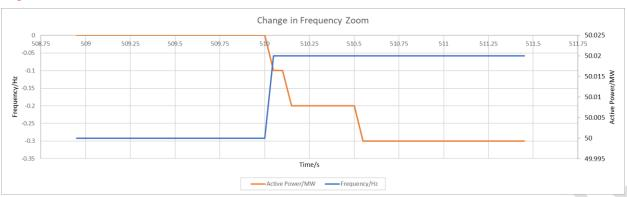


Figure 4 – Test 1.6

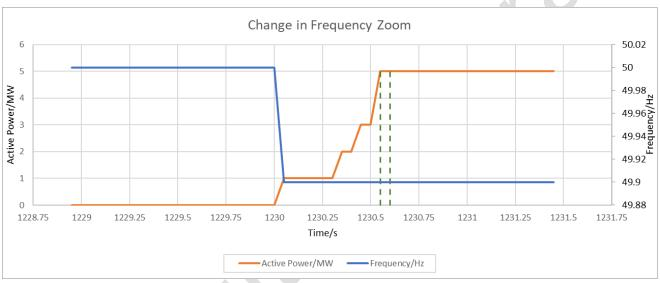


Figure 5 – Test 1.7

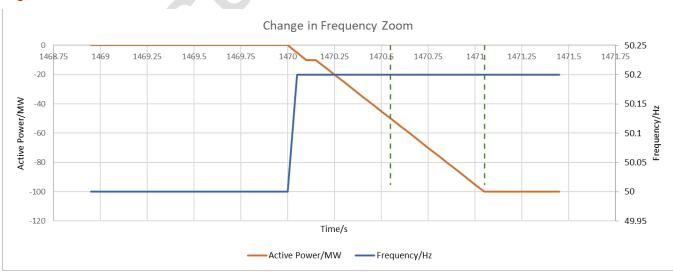


Figure 6 – Test 2.1

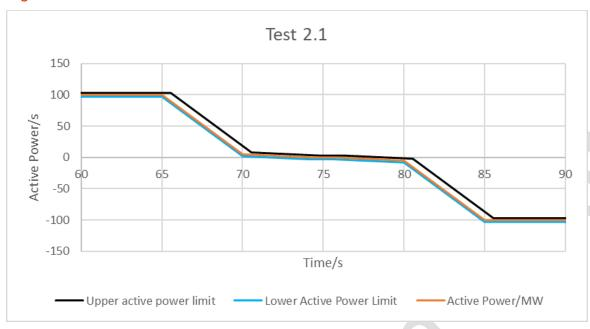


Figure 7 – Test 2.2

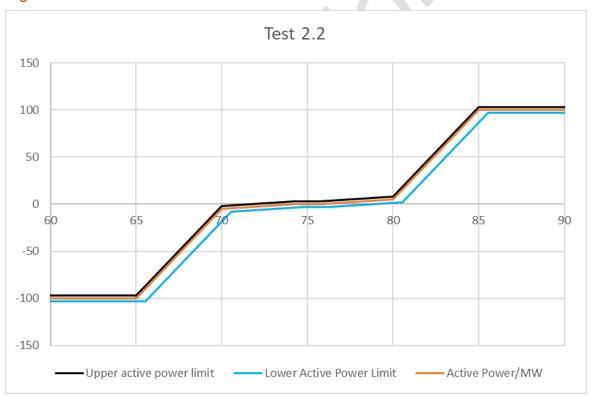


Figure 8 – Test 3.1

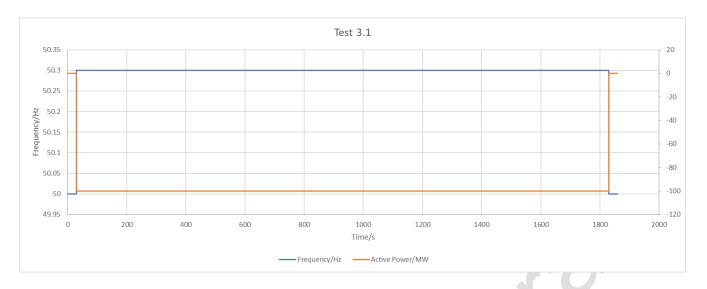


Figure 9 – Test 3.2

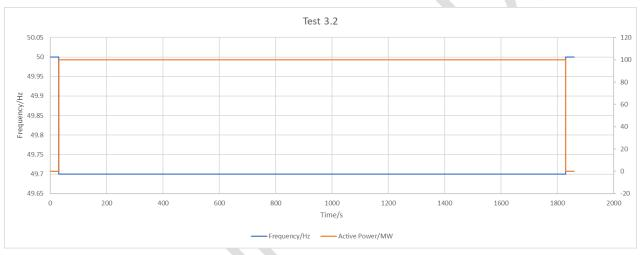
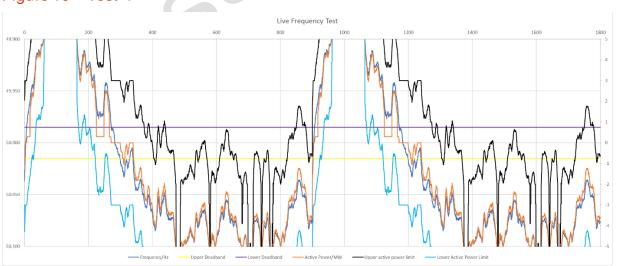


Figure 10 – Test 4



Independent Technical Expert (ITE) Details

Company name	
Primary contact name	
Contact number/s	
Email address	
I / We confirm that I / We the following:	

- (e) I/We am a/are Independent Technical Expert(s) (as defined in NGESO's Response **Procurement Documentation);**
- I/We have carried out an assessment of the [asset] described above in accordance with the Testing Rules contained in that documentation;
- (g) the above details are, to my/our best knowledge and belief, true, accurate, complete and not misleading; and
- (h) the CV attached of my/our experience is to my/our best knowledge and belief, true,

accurate, complete and not misleading. Signed:

Date:

Part 3 - Dynamic Regulation Test Requirements

The **Dynamic Regulation** tests assess the capability of the **Registered Response Participant** to deliver dynamic response in accordance with a **Response Contract**.

Tests 1 and 2 assess response against injected frequency profiles. Test 3 assesses response whilst connected to live system frequency. The frequency profile can be injected either at site or remotely. The minimum sample rate for Test 1 is 10Hz and for Tests 2 and 3 2Hz. See Appendix A for information on test signals.

Aggregation/Test Approach

These tests are designed to meet the **NGESO** requirement for service validation as well as being equally suitable for all types of **Plant** and **Apparatus** (both single-site or multi-site) and technology types (generation, storage, demand or a combination of same). The tests also consider how providers adding to and evolving their aggregated portfolios over time can have additional assets validated.

The three dynamic tests can assess the capability of

- A single asset
- A group of assets
- · Asset/s to be added to an existing aggregated facility

Test 1 – Duration Test

The two tests described here can be carried out at the individual or group of assets level. These tests confirm the volume of response the **Plant** and **Apparatus** can deliver, and both demonstrate response within the requisite timescales as well as provision of delivery of the **Plant** and **Apparatus** for required period of the service. The sum of the demonstrated outer-envelope responses for each tested **Eligible Asset** in a **Response Unit** (being the aggregated **Registered Quantities**) constitutes (after rounding) the maximum possible **Contracted Quantity** for the **Response Unit**.

The data can be presented with the new tested volume (presented site by site) aggregated by itself, or where adding volume to an existing **Plant** and **Apparatus**, aggregated with the step test data from that existing pretested **Plant** and **Apparatus**.

The minimum sample rate for Tests 1.1 and 1.2 is 10Hz.

The frequency injections to be used are shown in Table 2, Figure 2 and Figure 3 below.

Table 2 - Test 1 Frequency Injection Profile

Time (s)	Injected Frequency (Hz)	
	Test 1.1	Test 1.2
0	50	50
30	50	50
30	49.8	50.2
3630	49.8	50.2
3630	50	50
3660	50	50

Figure 2 - Test 1.1

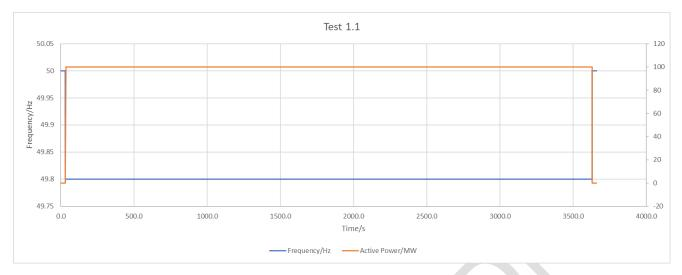
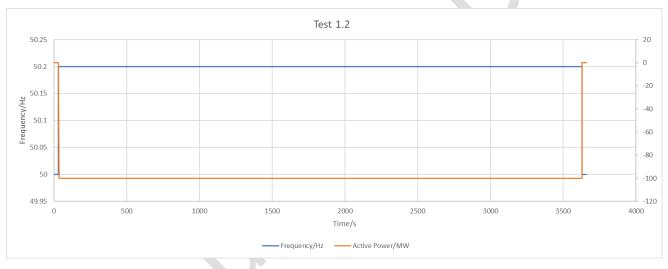


Figure 3 - Test 1.2



Assessment Criteria for Test 1

Single Asset which will be assessed as part of an aggregated facility

- Record the minimum response achieved within the 10 second to 60 minute timescale.
- How long is the response sustained? (In some cases this may be less than 60 minutes for a single asset which is part of an aggregated asset).

Pass criteria for Unit level (single asset or aggregation)

- The sum of minimum response achieved within the 10 second to 60 minute timescale constitute the total volume of the Response Unit. (i.e. the minimum total response achieved within each timescale).
- Delay in response of active power due to a change in frequency is no greater than 2 seconds.
- The Plant and Apparatus should monotonically progress to its maximum response.

- The standard deviation of load error at steady state over a 60 minute period must not exceed 2.5% of the maximum contracted active power response (standard deviation is assessed from 10 seconds until 60 minutes after the frequency step).
- Sustain response for 60 minutes.
- Please note that **Registered Response Participants** can reuse existing duration tests for an asset, providing that they are for the same duration or longer and have the same MW value.

Test 2 – Response Tests

This test assesses the capability to deliver the following:

- No response inside the deadband
- Response just outside the deadband
- · Proportional response at discreet frequency levels
- Response to changing frequency varying over the entire performance envelope

The minimum sample rate is 2Hz for the response tests.

Aggregation/Test Approach

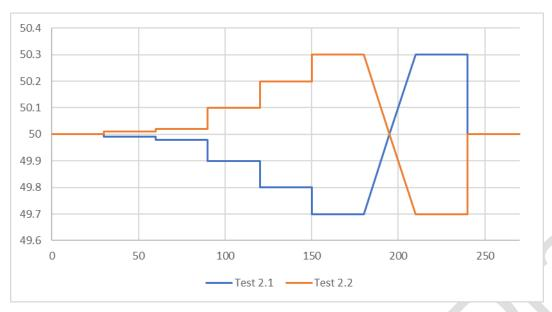
Test Scenario 1: Where a volume is being tested by itself for validation, the two response tests should be carried out on the asset/s to demonstrate the response of the asset/s for the full range of frequency.

Test Scenario 2: Where a new "in-test" volume is being added to an existing (tested) volume (which it is dependent upon for compliance), the tests would be carried out within an existing aggregated asset that has been withdrawn from the market for the test period.

Table 3 - Test 2 Frequency Injection Profiles

	Injected Fre	equency (Hz)	
Time (s)	Test 2.1	Test 2.2	Sub-test reference for assessment
0	50	50	
30	50	50	
30	49.99	50.01	а
60	49.99	50.01	а
60	49.98	50.02	b
90	49.98	50.02	b
90	49.9	50.1	С
120	49.9	50.1	С
120	49.8	50.2	d
150	49.8	50.2	d
150	49.7	50.3	е
180	49.7	50.3	f
195	50	50	f
210	50.3	49.7	f
240	50.3	49.7	
240	50	50	
270	50	50	

Figure 4 - Test 2 Injection Profile



Pass Criteria for Tests 2.1 and 2.2

- For 2.1a and 2.2a the Plant and Apparatus should not provide any response within the deadband save that, as referred to in paragraph 6.11 vi of the Response Service Terms, a Response Unit which is not Energy Limited may deviate from its Operational Baseline whilst System Frequency is within such "deadband" to the extent it is providing equivalent Mode A Frequency Response up to the Contracted Quantity. Where there are any non-zero values here these need to be explained by the ITE in the test report using the comments field.
- Tests 2.1b and 2.2b a noticeable change in power in the correct direction is observed. This
 test ensures that the Plant and Apparatus will respond to small frequency deviations outside
 the deadband.
- For ±0.1Hz, ±0.2Hz and steps ±0.3Hz (Tests c, d and e) the response values achieved are
 proportional. Also ±0.3Hz sections should reflect total maximum volume from Test 1. For each
 30 second step the minimum response from 10-30 seconds should be assessed against the
 contracted delivery volume.
- For Test 2.1f and 2.2f, active power response is within the tolerances in Table 4 (Figure 5 and Figure 6). (Performance monitoring criteria used to calculate tolerance bands).

Table 4 - Test 2 Tolerances (Without time delay to reach required delivery included)

	Expected Response	Tolerance
Frequency Deviation (Hz)	(Percentage of maximum)	(Percentage of Maximum Contracted)
0.01	n/a	n/a
0.02	*	*
0.1	~50**	± 5%
0.2	100	± 5%

0.3	100	± 5%

^{**}At 0.1% the actual expected response is 45.9459% due to linear delivery between 0.015Hz (deadband) to 0.2Hz

Figure 5 - Test 2.1 Tolerance

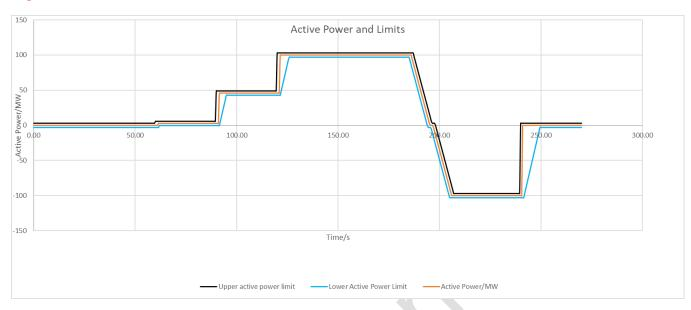
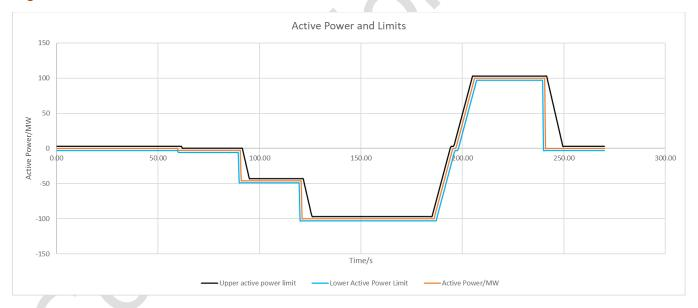


Figure 6 - Test 2.2 Tolerance



Test 3 – Live System Frequency Response Test

Test 3 assesses the response of the **Plant** and **Apparatus** to system frequency in a live environment. The minimum sample rate for this test is minimum 2Hz and duration is 1 hour where system frequency and active power response will be recorded. As part of test 3, you are required to provide evidence that the protection settings are in line with the Grid Code (± of 5% of 50Hz).

Aggregation

The options for the live test are as follows.

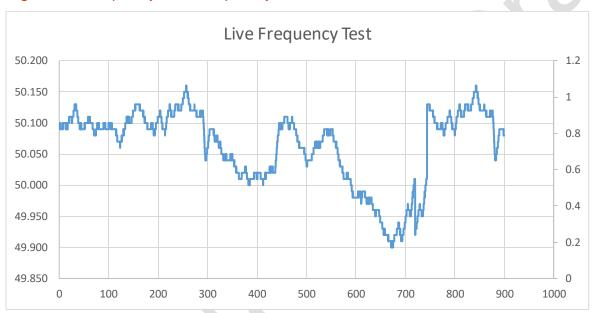
1. A single asset capable of meeting the DR service specification on its own.

- 2. A group of 'new' assets capable of meeting the DR service specification can be tested simultaneously. These could then contract as a standalone Response Unit or be added to an existing Response Unit.
- 3. New asset/s to be added to an existing Response Unit can carry out a live test where the new "in-test" assets would be added to the existing Response Unit and run following the system frequency (equivalent of being in-market) for a period of 1 hour. (See Appendix E for further details).

Pass Criteria for Test 3

- Provide an active power response consistent with the contracted performance within timescales.
- Provide evidence protection settings comply with Grid Code.

Figure 7 - Sample System Frequency





Appendix A – Test Signals

The limits of error and minimum sample rates for testing are shown below in **Table 5**. All success criteria are subject to the stated limit of error/accuracy threshold.

Table 5 - Limits of error and minimum sample rates for Dynamic Regulation Testing

	Limit of error/ Accuracy threshold	Minimum Sample rate Test 1	Minimum Sample rate Tests 2 and 3
Injection Frequency (Hz)	±0.01 Hz	10Hz	2Hz
Active Power (MW)	Please see pass criteria	10Hz	2Hz

Simulations / simulated tests are not permitted. Each test submitted must record real time data from the plant and sites under test: The test data submitted must come from the specific site to be contracted; substituted data will not be accepted. Test results must not be changed before submission for analysis.

Test Signals

In ALL cases, the data should record ALL required signals for at least 30 seconds BEFORE the application of the frequency injection signal and for at least 30 seconds AFTER the completion of the test.

For ALL services, the data for the following signals will need to be provided

- i) Time
- j) Active Power
- k) System Frequency or Injected frequency as appropriate
- Any other relevant signals that may affect the success criteria such as Relay Logic for nondynamic.



Appendix B - Dynamic Regulation Test Data Format

Table 6 - Sample Dynamic Regulation Test Data Format

Time/s	Injected Frequency/s	Measred Power/MW
0.0	50.00	0.00
0.5	50.00	0.00
1.0	50.00	0.00
1.5	50.00	0.00
2.0	50.00	0.00
2.5	50.30	5.00
3.0	50.30	5.00
3.5	50.30	5.00
4.0	50.30	5.00
4.5	50.30	5.00
5.0	50.30	5.00
5.5	50.30	5.00
6.0	50.00	0.00
6.5	50.00	0.00
7.0	50.00	0.00
7.5	50.00	0.00
8.0	50.00	0.00

- · Frequency Injection should be to 2 decimal places
- Measured Power should be to 3 decimal places
- Measured frequency for test 3 should be to 3 decimal places

Further columns can be added to include data for several sites if required.

For Test 3 replace 'Injected Frequency' with 'Measured Frequency'.



Appendix C - Dynamic Regulation Test Assessment

Excel Analysis Tool published with User Guide.

See Test certificate template in Appendix D for further guidance.



Appendix D – Dynamic Regulation Test Certificate Template

Please use this Test Certificate format and submit to NGESO, along with the test data and CV of the ITE employed by the prospective response provider.

Prospective Response Provider Company Details **Contracted company name Primary contact name** Contact number/s **Email address Contract Details Contract ID** Service type Asset type, e.g. battery Unit make up, e.g. single or aggregated Describe here what is included in this test e.g. Single asset, group of assets, asset/s being Aggregation methodology (if appropriate) assessed within an existing Unit. **Unit location / ID** Do any assets associated with this report have a condition in their DNO connection agreement whereby they are signed up to an Active Network management (ANM) Scheme/ Flexibility Connection? If yes, please ensure contracted party speaks to their ESO account manager. Contract signed date Service start date Test date Dynamic Service Details (example here is for a 5MW Unit) Deadband ±0.015Hz 5 Response / MW

Test Results

Further relevant test description/commentary here

Test	Pass Criteria	Pass/Fail	Comment
Single /	Asset which will be assessed as pa	art of an ag	gregated facility
1	Record the minimum response	N/A	Note result here
	achieved within the 10second to 30minute timescale.		(See Figure)
	ecord how long is the response	N/A	Note result here.
	sustained		(Some assets which are part of an aggregated unit may not be able to maintain response for 30 minutes.)
Pass cr	riteria for Unit level (single asset or	aggregatio	n)
1	Delay in response of active power due to a change in frequency is no greater than 2 seconds.	Pass	a response was observed within 2 seconds of the frequency change. This is illustrated in Figure
1	Record the minimum response achieved within the 10second to 30minute timescale.	Pass	Record result here. Should align with the in-test volume in Table 1.
1	The Unit should monotonically progress to its maximum response.	Pass	Refer to Figures below.
1	The standard deviation of load error at steady state over a 60 minute period must not exceed 2.5% of the maximum contracted active power response.	Pass	Standard deviation is assessed from 10 seconds until 60 minutes after the frequency step.
1	Sustain response for 60 minutes.	Pass	
2.1a 2.2a	No response within the deadband	Pass	
2.1b	A noticeable change in power in		
2.2b	the correct direction is observed.		
2.1,2.2 c,d,e	For ±0.1Hz, ±0.2Hz and steps ±0.3Hz (Tests c, d and e) the response values achieved are proportional.	Pass	
2.1c-f 2.2c-f	Active power response is within the allowed tolerances.	Pass	Show in figure below with tolerance bands overlaid.

3 Provide an active power response consistent with the contracted performance timescales.

Pass

Overall Test Result

PASS

Test Result Graphs

Plot frequency injection and active power response vs time for each test.

Figure 1 - Test 1.1

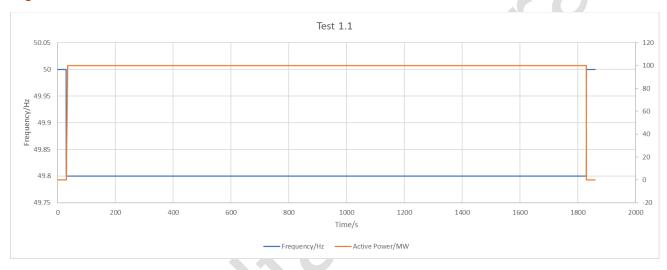


Figure 2 – Test 1.1 Change in Frequency Zoom

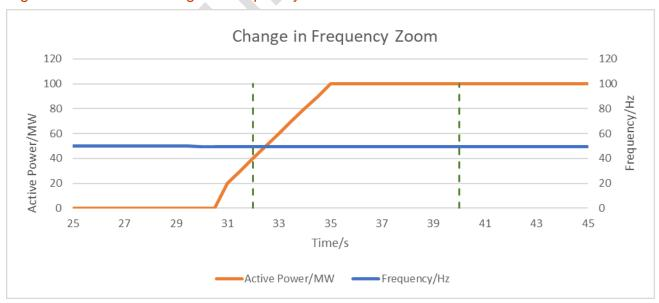


Figure 3 – Test 1.2

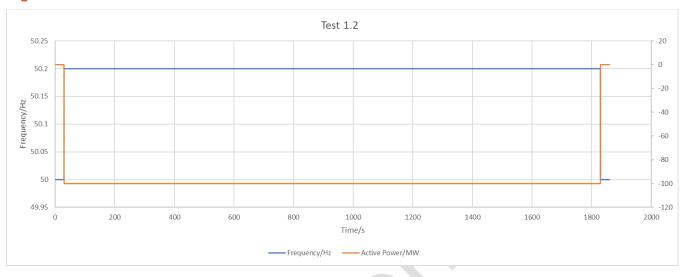


Figure 4 – Test 2.1

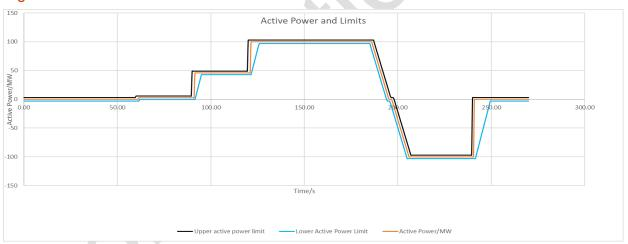


Figure 5 – Test 2.2

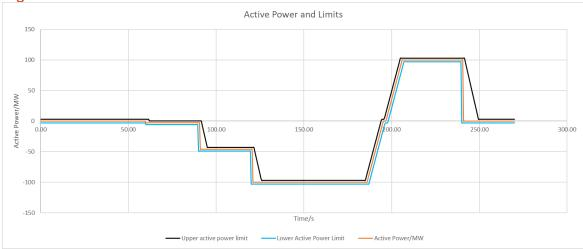
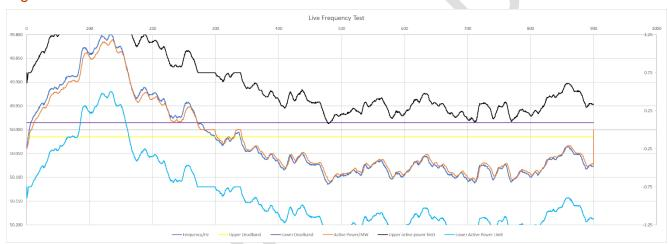


Figure 6 – Test 4



Independent Technical Expert (ITE) Details

Compa	nyname
Primary	contact name
Contact	number/s
Emaila	ddress
(a) (b) (c)	onfirm that I / We the following: I/We am a/are Independent Technical Expert(s) (as defined in NGESO's Response Procurement Documentation); I/We have carried out an assessment of the [asset] described above in accordance with the Testing Rules contained in that documentation; the above details are, to my/our best knowledge and belief, true, accurate, complete and not misleading; and the CV attached of my/our experience is to my/our best knowledge and belief, true,
Signed:	accurate, complete and not misleading.

Appendix E – Test 3 Approach

The options for the live test are as follows.

- 1. A single asset capable of meeting DR criteria on its own. The single asset would be run following the system frequency (equivalent of being in-market) for a period of 1 hour
- 2. A group of 'new' assets capable of meeting DR criteria can be tested simultaneously. The 'new' assets would be aggregated and run following the system frequency (equivalent of being in-market) for a period of 1 hour. This would validate that the volume responds as required to system frequency in a live environment. This group of assets could then contract as a standalone unit or be added to an existing DR Unit.
- 3. New asset/s to be added to an existing DR Unit can carry out a live test where the new "intest" assets would be added to the existing DR Unit and run following the system frequency (equivalent of being in-market) for a period of 1 hour. Where the new "in test" assets were being added to a DR Unit already in market, then they should be combined and aggregated with the live "in-market" unit to show the overall portfolio operating as required based on the "in-market" and "in-test" combined volume. The existing portfolio does not need to be withdrawn from market during this test but NGESO should be informed.

The test approach, described in option 3 above, would be carried out for an agreed 1-hour period with NGESO. This agreement will detail what assets are being added to the portfolio and the expected resulting change from its standard operation. For example, if six assets adding up to a 2MW total were added to a 10MW portfolio, the portfolio would usually be expected to behave like a 12MW portfolio. This validates that the combined volume responds as required against the system frequency in a live environment.

Data submission for this test shall include the frequency, response of the existing portfolio, response of each new asset in the new combined portfolio, and the combined total response of the portfolio.

If testing for Option 3, above, the frequency data and combined "in-test" and "in-market" volume response data would be submitted for validation



SCHEDULE 6 - INDEPENDENT TECHNICAL EXPERT: DEFINITIONS

Test results for all **Response Services** will be assessed by an **Independent Technical Expert** (ITE) who will prepare a **Test Certificate**.

The following definitions shall apply:

Group means, for any person, another person who is the direct or indirect **Holding Company** of that person and any **Subsidiary** of that **Holding Company**.

Holding Company means, in relation to a company, any other company in respect of which it is a Subsidiary.

Independent Technical Expert means an experienced technical expert with expertise in the operation of demand side response (DSR) or generating units or electricity Interconnectors (as the case may be), **Independent** of the prospective response provider, engaged by the prospective response provider at its expense to carry out a technical assessment and prepare a **Test Certificate**.

Independent means, for any technical expert and the applicable prospective response provider, that the technical expert is:

- (a) not in the same **Group** as the prospective response provider; and
- (b) neither engaged on terms, nor party to any other arrangements, which could allow the prospective response provider or any member of its Group to exercise undue influence on any assessment of the Test Certificate prepared by that technical expert or otherwise compromise the objectivity of any such assessment and test certificate to the Required Technical Standard.

Required Technical Standard means, with respect to any assessment and **Test Certificate** prepared by an **Independent Technical Expert** that:

- (a) to the best of the **Independent Technical Expert**'s knowledge and belief all information provided in it is accurate, complete and not misleading; and
- (b) any opinions or forecasts in the assessment have been conservatively prepared on assumptions which it considers to be fair and reasonable.

Subsidiary means a subsidiary within the meaning of section 1159 of the Companies Act 2006 (but relation to an Interconnector, or shareholder in such provider, subsection (1)(a) of that section shall apply as if a "majority of the voting rights" included 50% only of those rights)

Test Certificate means a certificate in the relevant form set out in Schedule 5 prepared by an **Independent Technical Expert**.